

# SAP Customer Checkout What's New in 2.0 Feature Pack 18

SAP December 05, 2023

Public



### What's New in SAP Customer Checkout 2.0 Feature Pack 18

### The following asset is designed to give you an overview of new features in SAP Customer Checkout 2.0 Feature Pack 18.

- Enhancements in Tip Handling
- Email Enhancements
- Enhancements in Mobile Order
- Enhancements in Quick Selections
- <u>New Retail User Interface</u>
- Archiving
- Local Tax Calculation Mode for the United States of America (USA)
- Miscellaneous





SAP Customer Checkout provides tip handling functionality. With version 2.0 Feature Pack 18, the tip handling has been improved for the end-users.



#### **Features:**

- Enhanced handling and new pop-up dialog to enter tip amount during sales process
- New quick selection function button for tip
- Pre-configured default tip amounts
- Optimized handling in the payment pop-up dialog to choose change payout as tip
- New configuration settings available for tip in payment and day-end closing process
- Optimized tip section in the Cashing-up screen
- Improved tip handling in Day-end closing screen

#### Benefits

- Simplified process for entering tip amount during payment process
- Save time while selecting pre-configured default tip
- More transparency about tip amount within the cashingup screen

In previous versions of SAP Customer Checkout (2.0 FP17, and older), the tip was stored in the payment items. Entering the tip amount to a receipt was only possible within the payment dialog when entering the amount to pay including tip.

This process has changed with version SAP Customer Checkout 2.10 Feature Pack 18.

In version 2.0 FP18, there is a new function button available for tip. When selecting, the tip is added as sales item in the receipt list. You can edit the tip amount flexibly.

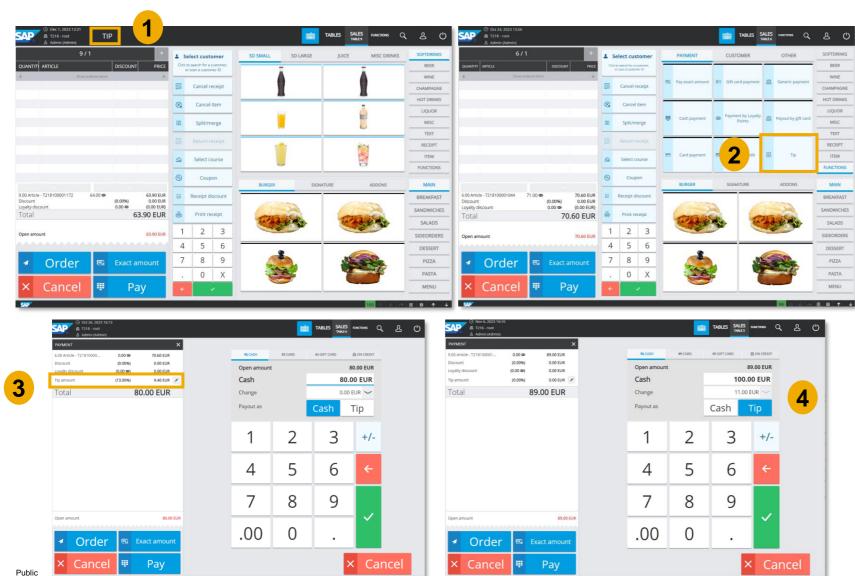
There are also some default percentage tip amounts available, such as 5%, 10%, 20%. In some countries and regions, e.g. in the United States of America (USA), it is very common in catering businesses to give a percentage amount of the receipt as tip.

The Cashing-up and Day-end closing screens have also been updated considering the tip changes.

Find in the next slides all the enhancements in tip handling.

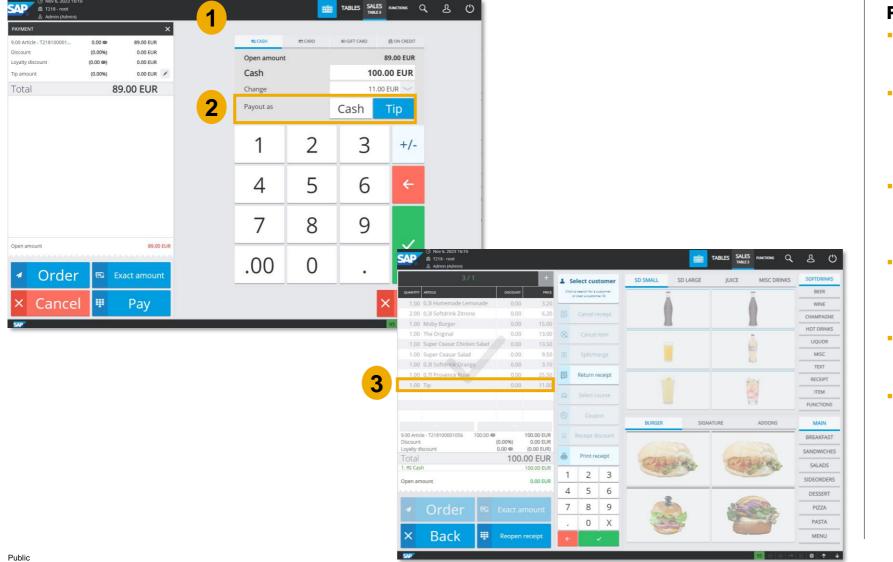


### SALES – Different Options to Enter Tip Amount to the Sales Process Options



- With version 2.0 FP18, there are different options to enter the tip amount in the SALES screen of SAP Customer Checkout:
- Add the tip as sales item by entering the tip article ID (e.g. TIP), or scanning the tip article ID (1)
- 2) Select the pre-configured **Tip function button** (2)
- 3) Edit the tip amount in the payment pop-up dialog (3)
- Enter directly a higher payment amount (than the open amount) and choose to payout as tip

# **Enhancements in Tip Handling** SALES - New Option for Pay-Out as Tip



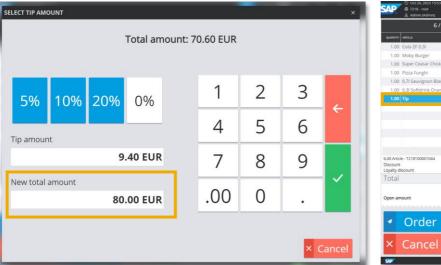
- Another enhancement in tip handling was done in the **Payment** pop-up dialog
- When you have a sales receipt with some items in SAP Customer Checkout and you choose the payment button, the payment pop-up dialog opens (1)
- When entering the amount to pay, you can now select whether the payout should be given as "Cash" or "Tip" (2)
- Example: the amount to pay is 89€, the customer gives you 100€, and the difference of 11€ should be tip
- Choose "*Tip*", and there is a tip item added to the receipt of  $11 \in (3)$
- The receipt is posted

## SALES – New Pop-up Dialog to Enter Tip Amount (1/2)

6/1	+ 1	Select cu	stomer		PAYMENT		CUSTOMER		OTHER	SOFTDRINKS
QUANTITY ARTICLE DISCOUNT	RICE CI	ck to search for a or scan a custo	oustomer, mer 10	=	_	-		-		BEER
4 Show ordered items	+			PC	Pay exact amount	10	Gift card payment		Generic payment	WINE
		Cancel	receipt				unt card populativ		Sector & payment	CHAMPAGNE
	8	Cance	litem	-		-		-		HOT DRINKS
		10.000.000		Ψ	Cash payment	œ	Pa 📕 y		Payout-by gift card	LIQUOR
	00	Split/r	nerge		cash payment				Payout-by gitt card	MISC
				-		-		-	_	TEXT
					2.2	_		B		RECEIPT
	9	Select	course	-	Card payment	सम्ह	Pay-on credit	138	Tip	ITEM
	0	Cou	000	-		_		-	_	FUNCTIONS
		00			BURGER		SIGNATURE		ADDONS	MAIN
6.00 Article - T218100001044 71.00 (0.00%) 70.60 Discount (0.00%) 0.00	UR	Receipt	discount		000	_		-		BREAKFAST
Loyalty discount 0.00 @ (0.00 E Total <b>70.60 El</b>		Print n	eceipt		-			6	Contraction of the	SANDWICHES
					1. 4 4 4 A	1			A PAR	SALADS
Open amount 70.60		2	3					Service.		SIDEORDERS
	4	5	6					_		DESSERT
Order 📼 Exact amount	7	8	9		(The same			4		PIZZA
order		0	Х		122	ę	9	-		PASTA
× Cancel  Pay						T.		-	and the second	MENU

3

Public

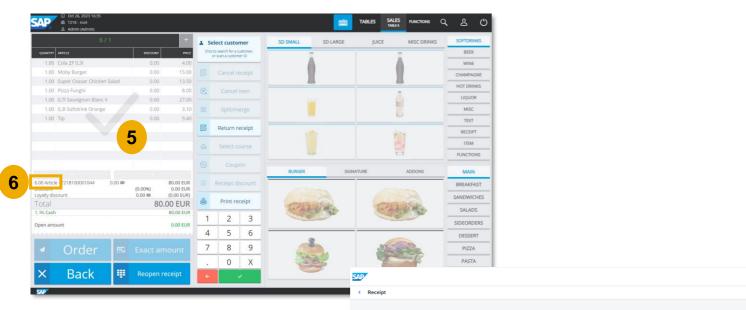


		2	Total amoun	t: 70.60 EUR			
5%	10%	20%	0%	1	2	3	4
Tip amour	nt			4	5	6	
		0	.00 EUR	7	8	9	
New total	amount	70	.60 EUR	.00	0		ľ

	6/1			+	1 5	Select cus	tomer		PAYMENT		CUSTOMER		OTHER	SOFTDRIN
	Article		DISCOUNT	PRCE		to search for a c		-		-		-		BEER
1.00 0	Cola ZF 0,3I		0.00	4.00	_		-							WINE
1.00 1	Moby Burger		0.00	15.00	5	Cancel r	eceipt	62	Pay exact amount	83	Gift card payment	1	Generic payment	CHAMPAG
1.00 5	5uper Ceasar Chicken	Salad	0.00	13.50			_							HOT DRIN
1.00 F	Pizza Funghi		0.00	8.00	8	Cancel	item							
1.00 0	0,7l Sauvignon Blanc	11	0.00	27.00	-		_		Cash payment		Payment by Loyalty	0	Payout-by gift card	LIQUOR
1.00 0	0,3l Softdrink Orange		0.00	3.10	00	Split/m	erge	.4.	cash payment	~~~	Points	400	Payour oy Bri caro	MISC
1.00 1	Tip		0.00	9.40			_							TEXT
1					8									RECEIPT
					9	Select o	DUIT O	=	Card payment	65	Pay-on credit	圆	Tip	ITEM
		4	• / • •			Jerecco	Juise							FUNCTION
					6	Coup	on							
					-		_	-	BURGER		SIGNATURE		ADDONS	MAIN
6.00 Article Discount	- T218100001044 8	0.00 @		0.60 EUR	5	Receipt d	iscount							BREAKFAS
Loyalty dise	count			0.00 EUR)	-				1	1			Sec.	SANDWICH
Total			80.0	0 EUR					THE S		1	W,	LES MAN	SALADS
Open amo				10.00 EUR	1	2	3			-				SIDEORDE
open amo	June				4	5	6	-			_	-		DESSERT
	Order	en:	Exact am	ount	7	8	9		-	a y		6	50	PIZZA
4	order	- Cardo	Exact am	ount	-	0	X		Const.	)		-		PASTA
1					12									

- When selecting the Tip function button (1), or entering the Tip article ID in the SALES screen, a new pop-up dialog to enter or select the tip amount is shown (2)
- Here you can either enter a new total amount, or select the pre-delivered percentual tip amounts, 5%, 10%, or 20%
- In some countries/ regions, it is very common to give a specific percentual tip amount in catering businesses
- Confirm the tip amount (e.g. enter the new total amount 80€), and proceed (3)
- The tip is added as sales item in the receipt list (4)
- Please consider the following:
  - The tip item can also be cancelled
  - Multiple tip items are not supported in one receipt
  - The tip item cannot have negative quantity
  - Discounts are not supported for tip items 8

# Enhancements in Tip Handling SALES – New Pop-up Dialog to Enter Tip Amount (2/2)



Details	Sales items	Tax items Pa	yment items	Drders Co	oupons Disc	ounts Fees and s	ervice charges	Signature	Dispatch states	Export states	Additional fi	elds		
Position	Article ID	Type code	Description	Quantity	UoM	Tax code	Unit gross amount	Currency	Discount gross amount	Discount %	Payment net amount	Payment tax amount	Payment gross amount	
1	301	Standard article	Cola ZF 0,3l	1	EA	A2	4.00	EUR	0.00	0	3.36	0.64	4.00	
2	59	Standard article	Moby Burger	1	EA	A2	15.00	EUR	0.00	0	12.61	2.39	15.00	
з	65	Standard article	Super Ceasar Chicken Salad	1	EA	A2	13.50	EUR	0.00	0	11.34	2.16	13.50	
4	91	Standard article	Pizza Funghi	1	EA	A2	8.00	EUR	0.00	0	6.72	1.28	8.00	
5	11	Standard article	0,7l Sauvignon Blanc II	1	EA	A2	27.00	EUR	0.00	0	22.69	4.31	27.00	
6	29	Standard article	0,3l Softdrink Orange	1	EA	A2	3.10	EUR	0.00	0	2.61	0.49	3.10	
7	TIP	Tip	Тір	1	EA	AO	9.40	EUR	0.00	0	9.40	0.00	9.40	

#### Feature

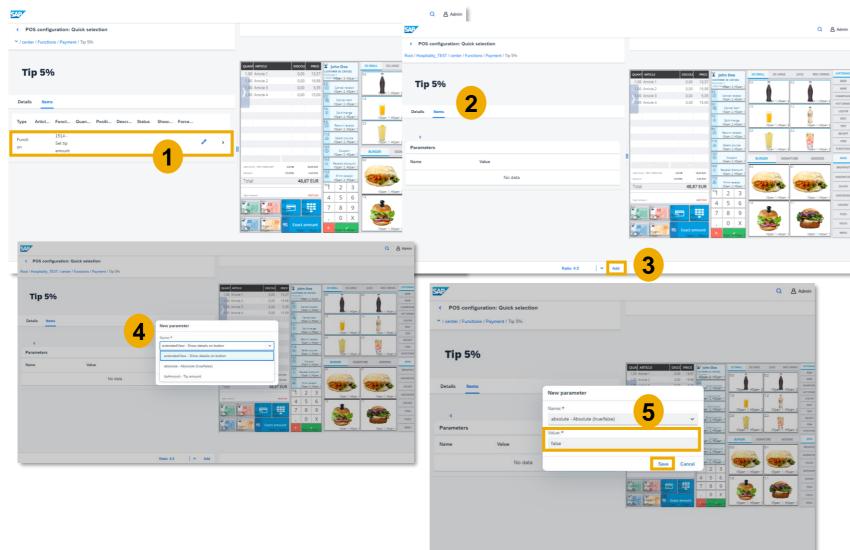
Q & Admin

- You can continue and post the receipt (5)
- Please be aware that the tip item is not considered into the total item count! (6)
  - In SAP Customer Checkout manager, the receipt is posted and shown within the **Receipts** app; select the receipt and the tip is listed in the **Sales items** tab (7)

# Quick Selections – New Tip Function Button with Parameters Available (1/2)

Ratio: 4:3

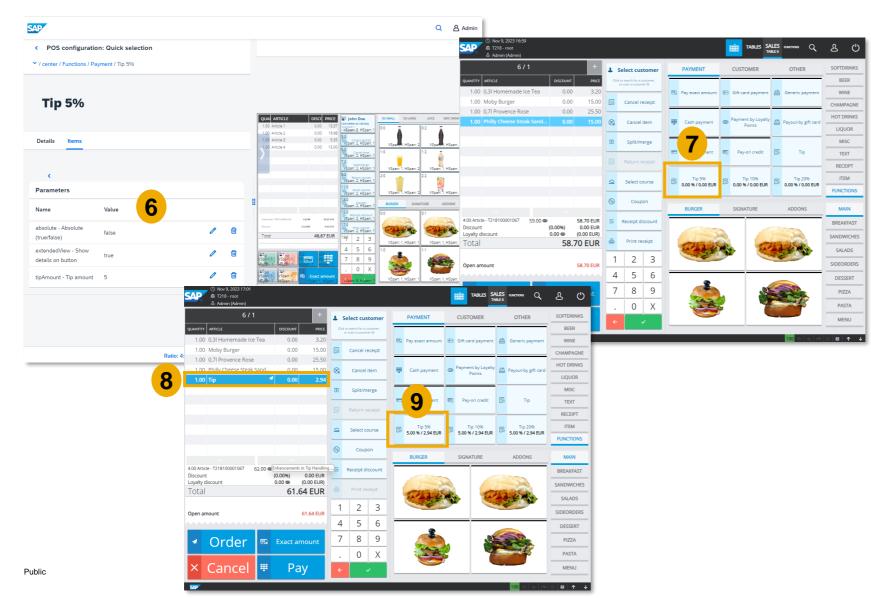
V Add



#### Feature

- In the **Quick selections** app, there is a new function button available: **Set tip** *amount* (1)
- You can also add parameters to the tip function button
- While adding a parameter to the tip function button, you can pre-configure a specified percentual or absolute tip amount to be added to the receipt
- Add the function button "Set tip amount" to your quick selection configuration, choose the Items tab (2), and choose "Add" to add a new parameter (3)
- You can choose between the following parameters (4):
  - Show details on button: Shows the details (percentage/ absolute) amount of the tip directly on the function button
  - **Absolute:** Shows if the calculated tip is in absolute or percentage amount
  - Tip amount: Shows the amount of given tip
- Select the parameter, enter the value, and save your changes (5) 10

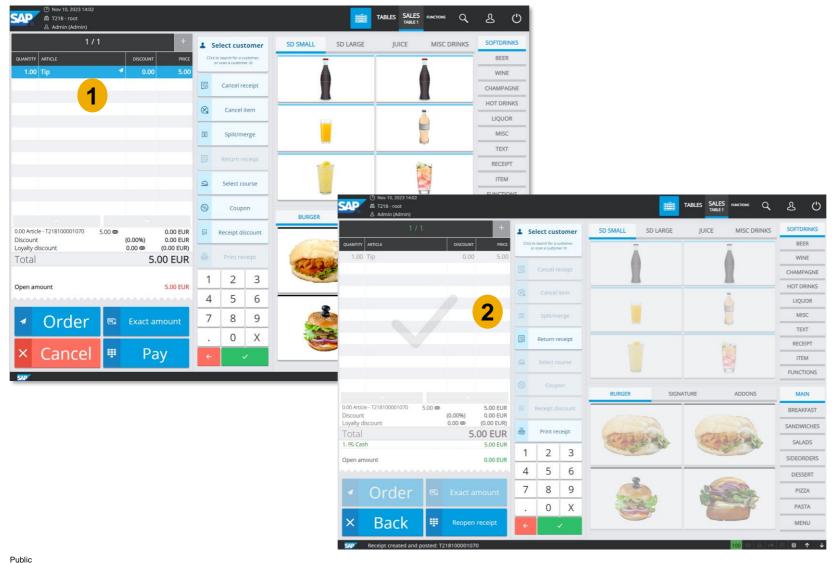
# Quick Selections – New Tip Function Button with Parameters Available (2/2)



#### Feature

- Add more parameters to the function button, if needed
- Example: If you want to add a function button to give automatically 5% tip amount, add the parameters as shown in the example (6)
- Once you have synchronized the quick selection configuration in the POS system, it is displayed accordingly in the SALES screen (7)
- When selecting this new function button with parameters, a tip item is added to the receipt with 5% tip amount (8)
- In the function button, you can also see the percentage amount, and absolute amount (9)

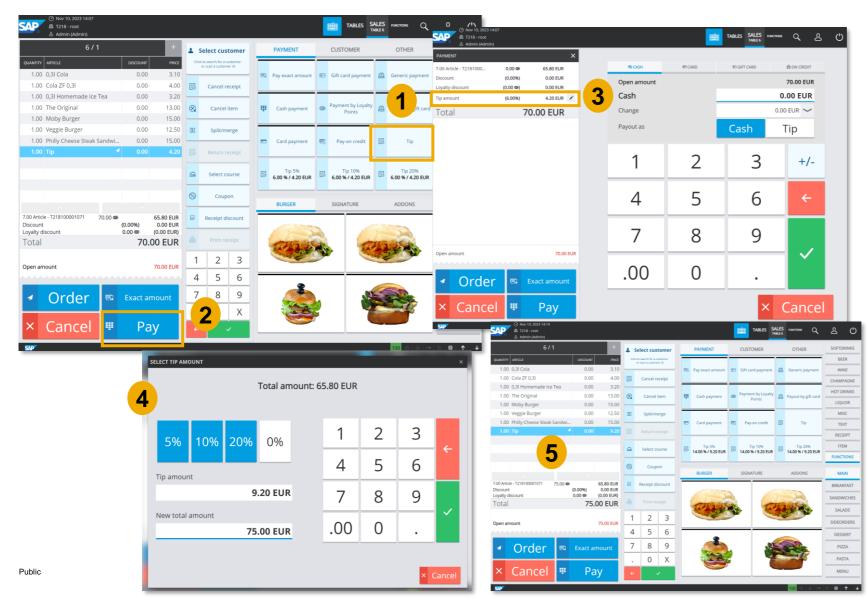
# SALES - Post Tip Item Only or Post Tip After Receipt was Paid



#### Feature

- With version 2.0 FP18, it is also possible to post a receipt with a tip item only, or to post the tip amount after a receipt has already been paid
- When e.g. the customer has purchased items for 45€, and the cashier selects "Exact amount" to post the receipt, but the customer gave you 50€ and the rest as tip, there is no option to edit the tip amount afterwards
- In this case, you can create a new receipt and add the tip item with 5€ (1)
- You can post the receipt, and the the tip is recorded (2)

# **Enhancements in Tip Handling** *SALES* - Editing Tip Amount in the Tip Dialog



#### Feature

- You can always edit the tip item in the receipt by the following options:
  - Tip function button (1)
  - Pay button and Edit Tip amount
     (2) (3)
- The tip pop-up dialog opens, and you can edit the tip as needed (4)
- The tip amount is edited (5)

## **Enhancements in Tip Handling** CASHING-UP - New Tip Section Available

EUR     EUR       tash-in amount     20.00       tash-in amount     0.00       ash-out amount     0.00       ay-in amount     0.00       ash payments     260.00       turrent drawer amount     280.00       ARDS     Payments       merican Express     280.00       1SA     85.00       1SA     81.00	Cashing-up	Report: Cashing-up	~ Filte	r: POS	system	~ 👃	Pri	int
ASH 2000 ash-but amount 2000 ash-out amount 0.00 ay-out amount 0.00 ash payments 260.00 turrent drawer amount 280.00 ADS Payments on credit 0.00 0 RECEIPTS Sales receipts count 5 Total 280.00 Tip amount 57.00 Balance 223.00 Tip amount 57.00 Balance 223.00 Total Cross sales 625.00 Total 20 Total 20	0 1							
ash-in amount     20.00     Gift card payments     0.00     0       ash-out amount     0.00     0     0     0       ay-out amount     0.00     0     0     0       ash payments     260.00     Payment on credit     0.00     0       urrent drawer amount     280.00     Payments on credit     0.00     0       ARDS     Payments     Transactions     5       merican Express     280.00     1     5       Total receipts count     5     6       ISA     85.00     1       Master Card     0.00     0       C     0.00     0       otal card payments     365.00     2       TOTAL     EUR       TOTAL     Gross sales     625.00	ASH .	EUR			GIET CARD			Transactions
ash-out amount     0.00       ay-in amount     0.00       ay-out amount     0.00       iash payments     260.00       turrent drawer amount     280.00       ARDS     Payments       merican Express     280.00       ISA     85.00       Isa     365.00       Cash total     223.00       Ital card payments     365.00		20.00				mente		
ay-out amount     0.00     EUR       ash payments     260.00     Payment on credit     Payments     Transactions       uurent drawer amount     280.00     Payments on credit     0.00     0       ARDS     RECEIPTS     Sales receipts count     5       Total receipts count     6       USA     85.00     1       ISA     85.00     1       Master Card     0.00     0       Cash total     280.00     1       Tip amount     57.00     1       Balance     223.00     2       TOTAL     Gross sales     625.00					Gift Card pay	ments	0.00	U
ARDS     Payments     Transactions       merican Express     280.00     1       15A     85.00     2       15B     1     57.00       15C     1     57.00       15A     85.00     2       15B     1     57.00       15C     1     1	ay-in amount	0.00						
CARDS     Payments     280.00       CARDS     Payments     Transactions       American Express     280.00     1       Master Card     0.00     0       Cash card     0.00     0       Control     0     1       Cash card     0.00     0       Control     0     0       Control     0     1       Cash card     0.00     0       Control     0     0	Pay-out amount	0.00					EUR	
CARDS     Payments     Transactions       American Express     280.00       1     EUR       Asser Card     0.00       0:C     0.00       0:Card     0.00       0:Card     0.00       0:Card     0.00       0:Card     0.00       1     EUR       Total card payments     365.00       2     TOTAL       Cash so sales     625.00	Cash payments	260.00			Payment on	credit	Payments	Transactions
CARDS     Payments     Transactions       American Express     280.00     1       VISA     85.00     1       Master Card     0.00     0       Color     0.00     0       Total card payments     365.00     2	Current drawer amount	280.00			Payments on	credit	0.00	0
CARDS     Payments     Transactions       American Express     280.00     1       VISA     85.00     1       Master Card     0.00     0       CC     0.00     0       Total card payments     365.00     2					RECEIPTS			
CARDS     Payments     Transactions       American Express     280.00     1       VISA     85.00     1       Master Card     0.00     0       EC     0.00     0       Total card payments     365.00     2       TOTAL       TOTAL       TOTAL       TOTAL					-	s count		5
CARDS     Payments     Transactions       American Express     280.00     1       VISA     85.00     1       Master Card     0.00     0       ECC     0.00     0       Total card payments     365.00     2					Total receipt	s count		6
CARDS         Payments         Transactions           American Express         280.00         1           VISA         85.00         1           Master Card         0.00         0           EC         0.00         0           Total card payments         365.00         2           EUR           TOTAL           Gross sales         625.00					CASU SUMM			EUR
American Express         280.00         1         Tip amount         57.00           VISA         85.00         1         Balance         223.00           EC         0.00         0         0         EUR         Total card payments         365.00         2         EUR           Total card payments         365.00         2         Total         Gross sales         625.00	CARDS	Payments	Transac	tions		AKT		280.00
VISA         65,00         1         Balance         223,00           Master Card         0,00         <	American Express	280.00		1				
Master Lard         0.00         0           EC         0.00         0           Total card payments         365.00         2           TOTAL           CTAL           CTAL           CTAL           CTAL           CTAL           CTAL								
Total card payments 365.00 2 EUR TOTAL Gross sales 625.00					Dalarice			223.00
TOTAL EUR Gross sales 625.00								
<b>2</b> Gross sales 625.00	Total card payments	365.00		2	TOTAL			EUR
Gross sales (excluding tip) 568.00				2				625.00
				4		excluding tip)		

	Cashing up	
Day-end clos # Day-end cl # POS system Point in tim Cash reserve Currency: User name: POS system:	osings: 1 s: 1	9:24:04 AM
No. of sales	receipts:	5
Tax details Tax type (%) A2 (19.00%) A0 (0.00%) Tax total: Gross sales: Gross sales	(EUR) Net 477.26 57.00 534.26 (excluding tip):	Tax 90.74 0.00 <b>90.74</b> 625.00 568.00
Cash Summary		Amount
Cash total Tip total Balance Discount		260.00 57.00 203.00
No reason /		0
Cancelation Sales item Reversal	When printin cashing-up re the <b>Cash Sum</b> section is a shown in the re	ng a _ port, <sup>t</sup> <b>imary</b> o lso _
Receipt	0	0.00
Details for	currency:	EUR
Payment	Count	Amount
Cash total: Card total: Gift card to		260.00 365.00 0.00

0.00

On credit total:

- In the CASHING-UP screen, the "Cash Summary" section has also been enhanced
- You can see the following details (1):
  - Cash total: total cash amount in the drawer
  - *Tip amount:* Total tip amount that was received
  - Balance: balance amount of cash total and tip amount; in case, you perform a day-end closing and take the tip amount as payout, the balance is left and you can hand this amount over to your account department
- In catering businesses, it is very common to have the purse with cash money, to take payments, get tips, and at the end, the cash is handed over to the back-office except of the tip (which is distributed to the serving staff)
- The tip amount shown here is the total calculated tip (from all payment methods)
- Furthermore, in the "Total" section, you can see the gross sales including and excluding tips (2); this section is not shown when tip is not activated 14

# Enhancements in Tip Handling DAY-END CLOSING – Improved Tip Handling (1/2)

SALES CASH-IN/CASH-O	DUT DAY-END CLOSING	G CASHING-UP RECEI	PT EXPORTS	0										-	
0 EUR x 0 =	0.00	0.01 EUR x 3	0 = 0.30				Cash actuals-	Actual							
EUR x         0         =           EUR x         0         =	0.00 0.00 0.00 400.00 0.00	0.02 EUR x 0 0.05 EUR x 0 0.10 EUR x 0 0.20 EUR x 0 0.50 EUR x 0 1.00 EUR x 2 1.00 EUR x 2	0         0.00           0         0.00           0         0.00           0         0.00           0         0.00           0         0.00           2         0.00           0         0.00		1		rEUR Tip a	EUR 402.30 Tip mount 16.06	Tip payout 16.08	2	1 2 4 5 7 8	69	/-		
nents and gift cards			2.30								. 0				
Amount           am Card         0.00           on credit         0.00           Express         0.00           VISA         59.96           ter Card         0.00           EC         0.00		1     2     3       4     5     6       7     8     9       .     0     2	5 +/- 9 <b>0</b>												
RINGT CTH	DD Lact S	Stop NG CASHING-UP RECE	IPT EXPORTS	o	Admin ct 27 - 5:05 PM	<b>*</b> 0	SAP SALE	e is cash-inicash-out di	NY-END CLOSING CASHING	G-UP RECEIPT EXP	ORTS		Oct	Admin st 27 - 5:05 PM -	\$
SALES CASH-INICASH	DAY-END CLOSH	Stop	IPT EXPORTS	o	Admin et 27 - 5:05 PM	<b>\$</b> 0	Main EUR			G-UP RECEIPT EXP	ORTS		Oct	Admin t 27 - 5:05 PM	
SALES CASH-INICASH	Actual	Target	Difference	Q	Admin et 27 - 506 PM	<b>\$</b> 0	Main EUR	Day-end closing (	cash-out			Amoun			*
SALES CASH-IN/CASH				o	Admin et 27 - 506 PM	<b>\$</b> 0	Main EUR		cash-out	Maximum amos	ORTS Type uunt to remain	Amour		Admin at 27 - 5:05 PM	
SALES CASH-NICASH EUR Cash American Express VISA	Actual 402.30 0.00 59.96	Target 402.30 0.00 59.96	Difference 0.00 0.00 0.00		Admin et 27 - 505 PM	<b>\$</b> 0	Main EUR	Day-end closing ( Currency Expected amou	cash-out Tip payout Cash balando I	Maximum amos	Туре				
SALES CASH-I-N/CASH EUR Cash American Express VISA Master Card	Actual 402.30 0.00 59.96 0.00	Target 402.30 0.00 59.96 0.00	Difference 0.00 0.00 0.00 0.00		Admin et 27 - 506 PM	<b>\$</b> 0	Main EUR	Day-end closing ( Currency Expected amou	cash-out Tip payout Cash balando I	Maximum amos	Туре			Description	
SALES CASHAHUCASH EUR Cash American Express VISA Master Card EC	Actual 402.30 59.96 0.00 0.00	Target 402.30 0.00 59.96 0.00 0.00	Difference 0.00 0.00 0.00 0.00 0.00 0.00	3	Admin et 27 - 505 PM	<b>\$ 0</b>	Main EUR	Day-end closing ( Currency Expected amou	cash-out Tip payout Cash balando I	Maximum amos	Туре				
SALES CASH-HARCASH EUR Cash American Express VISA Master Card	Actual 402.30 0.00 59.96 0.00	Target 402.30 0.00 59.96 0.00	Difference 0.00 0.00 0.00 0.00		Admin et 27 - 506 PM	<b>\$ 0</b>	Main EUR EUR Amer	Day-end closing ( Currency Expected amou	cash-out Tip payout Cash balando I	Maximum amos	Туре			Description	
SALES CASH-HuQASH EUR Cash American Express VISA Master Card EC Gift Card	Actual 402.30 59.96 0.00 0.00 0.00	Target 402.30 0.00 59.96 0.00 0.00 0.00	Difference 0.00 0.00 0.00 0.00 0.00 0.00		Admin et 27 - 506 PM	<b>\$ 0</b>	Main EUR	Day-end closing ( Currency Expected amou	cash-out Tip payout Cash balando I	Maximum amos	Туре			Description	
SALES CASHANCASH EUR Cash American Express VISA Master Card EC Gift Card	Actual 402.30 59.96 0.00 0.00 0.00	Target 402.30 0.00 59.96 0.00 0.00 0.00	Difference 0.00 0.00 0.00 0.00 0.00 0.00		Admin et 27 - 506 PM	<b>\$ 0</b>	Main EUR EUR Amer	Day-end closing ( Currency Expected amou	cash-out Tip payout Cash balando I	Maximum amos	Type uunt to remain			Description	
SALES CASH-HUCASH EUR Cash American Express VISA Master Card EC Gift Card	Actual 402.30 59.96 0.00 0.00 0.00	Target 402.30 0.00 59.96 0.00 0.00 0.00	Difference 0.00 0.00 0.00 0.00 0.00 0.00		Admin et 27 - 506 PM		Main EUR EUR Amer	Day-end closing ( Currency Expected amou	cash-out Tip payout Cash balando I	Maximum amos 386.24 Amo	Type uunt to remain			Description	
SALES CASH-HUCASH EUR Cash American Express VISA Master Card EC Gift Card	Actual 402.30 59.96 0.00 0.00 0.00	Target 402.30 0.00 59.96 0.00 0.00 0.00	Difference 0.00 0.00 0.00 0.00 0.00 0.00		Admin et 27 - 5.06 PM		Main EUR EUR Amer	Day-end closing ( Currency Expected amou	cash-out Tip payout Cash balando I	Maximum arros 386.24 Arro	Type uunt to remain			Description	
SALES CASHAUCASH EUR Cash American Express VISA Master Card EC Gift Card	Actual 402.30 59.96 0.00 0.00 0.00	Target 402.30 0.00 59.96 0.00 0.00 0.00	Difference 0.00 0.00 0.00 0.00 0.00 0.00		Admin et 27 - 5:05 PM		Main EUR EUR Amer	Day-end closing ( Currency Expected amou	cash-out Tip payout Cash balando I	Maximum arros 386.24 Amo	Type unit to remain			Description	
SALES CASHANCASH EUR Cash American Express VISA Master Card EC Gift Card	Actual 402.30 59.96 0.00 0.00 0.00	Target 402.30 0.00 59.96 0.00 0.00 0.00	Difference 0.00 0.00 0.00 0.00 0.00 0.00		Admin et 27 - 5:05 PM		Main EUR EUR Amer	Day-end closing ( Currency Expected amou	cash-out Tip payout Cash balando I	Maximum amos 386.24 Amo	Type unit to remain			Description	
SALES CASHANCASH EUR Cash American Express VISA Master Card EC Gift Card	Actual 402.30 59.96 0.00 0.00 0.00	Target 402.30 0.00 59.96 0.00 0.00 0.00	Difference 0.00 0.00 0.00 0.00 0.00 0.00		Admin et 27 - 5:05 PM		Main EUR EUR Amer	Day-end closing ( Currency Expected amou	cash-out Tip payout Cash balando I	Maximum arros 386.24 Amo	Type unit to remain			Description	
SALES CASHANCASH EUR Cash American Express VISA Master Card EC Gift Card	Actual 402.30 59.96 0.00 0.00 0.00	Target 402.30 0.00 59.96 0.00 0.00 0.00	Difference 0.00 0.00 0.00 0.00 0.00 0.00		Admin et 27 - 506 PM		Main EUR EUR Amer	Day-end closing ( Currency Expected amou	cash-out Tip payout Cash balando I	Maximum amos 386.24 Amo 1 2 4 5 7 8	Type unt to remain		nt (	Description	×
R Cash American Express VISA Master Card EC Gift Card	Actual 402.30 59.96 0.00 0.00 0.00	Target 402.30 0.00 59.96 0.00 0.00 0.00	Difference 0.00 0.00 0.00 0.00 0.00 0.00	3	Admin et 27 - SoS PM		Main EUR EUR Amer	Day-end closing ( Currency Expected amou	cash-out Tip payout Cash balando I	Maximum amos 386.24 Amo 1 2 4 5 7 8	Type unt to remain		nt t	Description	×

- In the DAY-END CLOSING screen, the handling of tip has also been improved
- The tip amount is now shown in the currency overview next to the cash payments as it was displayed in previous versions (1)
- With version 2.0 FP18, the tip amount is displayed in the second step after you have entered all cash, card, gift card payments, and payments on credit (2)
- The tip screen is shown, and displays the total tip amount which was calculated across all different payment methods
- The tip amount calculated by the system cannot be changed; you can only edit the Tip payout
- Proceed with the next steps and perform the day-end closing (3) (4)

# Enhancements in Tip Handling DAY-END CLOSING – Improved Tip Handling (2/2)

0.00	0.00 0	0.0 5		
0.0 0.0	Change			×
	Amount to be cashed o	out:	386.24	EUR
	Tip amount to be paid	out:	16.06	EUR
				ОК

Sales item	1	2.30
Cancelation	Count	Amount
No reason / Price ch*	0 / 0	0.00
<b>Discount</b>  General	Count 0 / 2	Amount  13.80
Tip remaining		0.00
Tip payout		16.06
Tip total		16.06
Tip 		Amount
Gross sales (excluding	g tip):	446.20
Gross sales:	001.01	462.26
	391.01	71.25
A0 (0.00%)	16.06	0.00
A2 (19.00%)	374.95	71.25
Tax details (EUR) Tax type (%)	Net	Tax
No. of sales receipts		2
User name:	Admin, Admin	
Currency:	EUR	
Closed at:	Nov 10, 2023,	3:18:23 PM
- Previous carryover:		
Opened at:	Nov 10, 2023,	2:58:09 PM
	T218000001006	

- The amount to be cashed out and the tip amount to be paid out is shown (5)
- The day-end closing receipt is printed (6)
- One enhancement in the receipt print is that the gross sales (excluding tip) amount is shown (7)
- Furthermore, in previous versions, the tip amount was shown for each payment method
- With version 2.0 FP18, there is an own section for "*Tip*" displayed with the following details (8):
  - Tip total
  - Tip payout
  - Tip remaining

# Enhancements in Tip Handling CONFIGURATION – New Field Available to Set Default Payout to Zero

	Admin Nov G - 4:18 PM
chronization POS system Accounting Sales Currency Quick selection Dia	alog settings Technical Hardware Integration
er Roles Additional fields Plug-ins About	
PRICE LISTS STOCK LOCATION CUSTOMER RETURN REASON CODE TAX EXEMPTION REASON CODES	
Tip Handling: ON O Handling Mode: Record tips	v
General ledger account: 1234	
Tip material ID: TIP	
Zero tax rate type code: A0	
Allow tin payoute to create perfetive cash balancing:	
Set default tip payout to zero during day-end closing process:	
Set default payout to tip during payment process:	
	Cash actuals
	Actual
	EUR 0.00
	Tip amount 64.20 1 2 3 +/-
	4 5 6
	7 8 9
	. 0 🛛
	Previous Next Step Cancel

- In the *Configuration* screen, there is a new field available in the **Tips** sub-tab: **Set** *default tip payout to zero during day-end closing process* (1)
- When you activate this option, and perform a day-end closing in SAP Customer Checkout, the tip payout amount is set to 0 automatically (2)
- This is helpful when you do not handle with cash payments at all in your business

# Enhancements in Tip Handling CONFIGURATION – New Field Available to Set Default Payout to Tip for Payments

SALES CASH-IN/CASH-OUT DAY-END CLOSING CASHING-UP RECEIPT EXPORTS			Admin Nov 6 - 3:31 PM -	Q 🏶 🔿				
	Dialog settings Technical Hardwa	are Integration Us	ser Roles	Additional fields				
Plug-ins About								
PRICE LISTS STOCK LOCATION CUSTOMER RETURN REASON CODE TAX EXEMPTION REASON CODES	S DISCOUNT PURPOSE CUSTOMER GRO	OUPS ARTICLE ID OF GIFT O	CARD TIPS					
Tip Handling: ON O								
Handling Mode: Record tips		$\sim$						
General ledger account: 1234								
Tip material ID: TIP								
Zero tax rate type code: A0								
Allow tip payouts to create negative cash balancing: OFF Set default tip payout to zero during day-end closing process: OFF								
Set default payout to the during payment process:	1							
	S	○ Nov 10, 2023 16:39 ▲ T218 - root				<b></b>	TABLES SALES FUNCTIONS TABLE 6	م <u>۶</u> (۲)
	P	Admin (Admin)		×				
		00 Article - T21810000	0.00 @	44.40 EUR	I CASH	E CARD	E GIFT CARD	邑 ON CREDIT
		iscount ayalty discount	(0.00%) (0.00 ®)	0.00 EUR 0.00 EUR	Open amount			44.40 EUR
		p amount	(0.00%)	0.00 EUR 🖌	Cash		50	.00 EUR
		otal		40 EUR				0 EUR 🗸
		Otal	44.	40 EUK	Change		5.6	
					Payout as		Cash	Tip <b>2</b>
					1	2	3	+/-
					1	Ζ	5	+/-
					4	5	6	÷
					4	5	0	
					7	8	9	
					/	0	9	
		pen amount		44.40 EUR		•		$\checkmark$
		<ul> <li>Order</li> </ul>	🕾 Exa	act amount	.00	0	•	
		× Cancel	ų.	Pay			×	Cancel
		AP					100 🕾	

#### Feature

- There is another new field available in the *Configuration* screen within the **Tips** subtab, there is a new field available: **Set** *default payout to tip during payment process* (1)
- When you activate this option, and want to pay a receipt in the SALES screen, the payment pop-up dialog opens, and *Tip* is pre-selected as payout, if the customer gives more money than needed (2)
  - It is still possible to select cash, if needed
- The rest of the money is added to the receipt as tip

## Enhancements in Tip Handling Sales Summaries – Tip Details

SAP			Q & Admin
< Details			
ID: T218000001006	5		
			10 - Consistent
Details Receipts Cash transactions	Currency details Drawer details Tips Configuration overview Dispate	ch states	
General data		Number of receipts	
ID:	T218000001006	Sales receipts expected:	2
POS system:	T218	Sales receipts received:	2
POS group:	root - root	Sales receipts deviation:	0
Opened at:	Nov 10, 2023, 2:58:09 PM	Total receipts expected:	4
Closed at:	Nov 10, 2023, 3:18:23 PM	Total receipts received:	4
Customers:	0	Total receipts deviation:	0
Automatic day-end closing:			
Sum of sales receipts net amounts		Sum of sales receipts gross amounts	
Sales summary:	391.01 EUR	Sales summary:	462.26 EUR
Released sales transactions:	391.01 EUR	Released sales transactions:	462.26 EUR
Sales receipts deviation:	0.00 EUR	Sales receipts deviation:	0.00 EUR
Sum of sales receipts tax amounts		Tip details	
Sales summary:			16.06 EUR
Released sales transactions:			16.06 EUR
Sales receipts deviation:	0.00 EUR	Remaining:	0.00 EUR
			Generate DSFinV-K

- When you perform a day-end closing in the POS system, and navigate to the Sales summaries app within the SAP Customer Checkout manager, there is a new section shown in the Details tab: *Tip details* (1)
- Here you can see the tip details of the according day-end closing with the following fields:
  - Total tip amount
  - Tip payout, and
  - Remaining tip amount



### *E-Mail Configuration* – New Field Available to Enable and Disable Email Delivery

SAF	•						Q	Admin
<	Email configurati	ion						
	General Blocked	d domains						
	General data			Administrative data				
	Enable en	mail delivery:			Created at:	Sep 21, 2023, 4:58:47 PM		
	Communica	ation system:	Generic System 🗸		Created by:			
	SMTP	P destination:	SMTP Test 🗸		Modified at:	Oct 10, 2023, 9:26:58 AM		
	Sen		customer.checkout@sap.com		Modified by:	Admin (Admin)		
	S	Sender name:	SAP Customer Checkout					
	Reply	ly-to address:						
	В	Base address:						
	Maximum retrie		5					
						S	end test em	ail Edit

#### Feature

- In the Email configuration app, there is a new field available: Enable email delivery (1)
- This flag lets you enable or disable the complete email delivery functionality for Mobile Order emails
- When this field is disabled, the creation of emails is not performed

#### Benefits

Flexibility to activate and deactivate the Email delivery module with one click

### E-Mail Configuration – New Field for Maximum Retries per Mail Available

SAP			Q	8 Admin
< Email configuration				
General Blocked domains				
General data		Administrative data		
Enable email delivery:		Created at:	Sep 21, 2023, 4:58:47 PM	
Communication system:	Generic System 🗸	Created by:		
SMTP destination:	SMTP Test 🗸	Modified at:	Oct 10, 2023, 9:26:58 AM	
Sender address:	customer.checkout@sap.com	Modified by:	Admin (Admin)	
Sender name:	SAP Customer Checkout			
Reply-to address:				
Base address:				
Maximum retries per Email:	5			
			Send test ema	ail Edit

#### Feature

- In the **Email configuration** app, there is another new field available: are new fields available: **Maximum** *retries per Email* (1)
- If an e-mail cannot be sent, you can trigger the resending of e-mails
- In this field, you can set the maximum number of times failed emails are resent
- The maximum number of retries cannot be > 5

#### **Benefits**

 Flexibility to adjust the maximum retries per email

### **Email Enhancements** Jobs – New Email Delete Job Available

SAP				Q & Admin	
< Jobs					
New job					
General data					
Job:	Email: Delete			~	
Description:	Delete emails older than 1 year				
Scheduling					
Type:	Immediate			~	
Parameters					
Older than (in days):*	365				
		SAP			Q
		< Jobs			
		Email: Delete			
		Details			2
		General data			2
			Description:	Delete emails older tha	n 1 year
			Process ID:	17576@W-PF2F65CA	
			Started at:	11/27/23, 10:07 AM	
			Finished at:	11/27/23, 10:07 AM	
			Status:	Finished	
				Success	
BLIC					

#### Feature

- In the **Jobs** app, there is a new job available: *Email: Delete* (1)
- With this job, you can delete emails which are older than the given parameters as number (in days)
- After the job has successfully been performed, you can see in the details the result and more information (2)

#### **Benefits**

Possibility to clean-up database and get rid of old data

SAP

### Jobs – New Job Available to Retry Failed Emails

SAP		Q	& Admin	
< Jobs				
New job				
General data				
Job:	Email: Retry failed emails		~	
Description:	Retry failed emails			
Caladullar				
Scheduling				
Туре:	Immediate		×	
Parameters				
Maximum retried emails per job execution:*	250			
		SAD		کے کے Admir
		Jobs	~	
		JOBS		
		Email: Retry failed er	mails	
		Details Results		
		General data		
		Description:	Retry failed emails	
			17576@W-PF2F65CA	
		Started at:	11/27/23, 2:30 PM	
		Finished at:	11/27/23, 2:30 PM	
		Status:	Finished	
		Result:	Success	
PUBLIC		Ctatus massadar	Email rates dana Tatal: B. Dana: A. Enilad: A. Skinnad: B	

#### Feature

- In the Jobs app, there is another new job available: *Email: Retry failed emails* (1)
- With this job, you can resend emails that have been failed to be sent out using Mobile Order or SAP Customer Checkout manager (e.g. due to connection problems to the SMTP server)
- Please note that the emails are only sent again if there is a connection problem with the SMTP server or the SMTP server returns a Transient Negative Completion Reply error message
- When the job has been performed, you can see in the details the result and more information (2)

#### Benefits

 Possibility to resend failed emails with one click

## **Email Enhancements** Validation of Emails while Entering Data

SAP					A Admin								
< Email configuration	1			SAP								Q & Adm	nin
General Blocked d	omains			Receipt ID: T218100001127									
General data	Enable email deliver	y: 🗸											
	Communication system	m: Ganaric Sustam		Detail	is Sales items Tax items Payment items	Coupons	Discounts	Fees and service of	harges Signature	Dispatch sta	tes Export states	More v	
	SMTP desti	General data Send receipt by email Email address: * 2											
	t	rest123			POS system I	juliawalte							
		S Enter a valid value.		Receipt I	8 Enter a	valid value.		OK Cancel					
	Reply-to ac			Sales summary I				UN Cancel					
	Base addres				: Direct sa								
	Maximum retry attempt	ts: 5			Business transaction date								
				Business transaction date (local time zone): Nov 27, 2023, 11:14:46 AM Europe, Berlin									
Administrative data				Cashier: Admin									
	Created a	at: Sep 21, 2023, 4:58:47 PM		Sales person:									
					Discount purpose					Send by	vernail Create lova	alty record Export to PE	DF
													-
SAP			c	Admin	SAP							Q Admin	
< Customers (206)		ustomer			Customer users (21)		ustomer user						
Search	00	Address name 2:		_ 1	Search Q	C						Active	
© <sup>COD1000</sup>		Address name 3:		~	Michels, Mathilda (U001000) C001000 Ac	tive	Details Ide	ntities Loyalty accou	int types Coupons	Agreements	History	_	
Mathilda Michels	Active		DE - Germany Singen		Park, Karl (U001001)		_						
© <sup>COO1001</sup>		Zip code:			C001001 Ac	tive	General data						
Karl Park	Active	Street:	Limmstrasse	_	Theis, Christel (U001002)			Public ID:					
(CO01002		House no.:	29		C001002 Ac	tive		User name: First name:	Mathilda				
Christel Theis	Active				Behrendt, Jeremy (U001003) C001003 Ac	tive			Michels				
© CO01003		Contact details		- 11	Snyder, Lennox (U001004)			Email:	mathilda.michels@@tes	st.com	4		
Jeremy Behrendt	Active	Phone no.: Fax:	+492764922	- 1	C001004 Ac	tive		Gender:	😣 Enter a valid value.			~	
		Fax: Mobile no.:		- 1	Ehlers, Stina (U001005)			Date of birth:	MMM d, y			8	
C001004	Active	Email:	mathilda.test123	- 1	C001005 Ac	tive			SAP Customer Checkou	t manager		~	
	Active		Enter a valid value.	_	Patrick, Mira (U001006) C001006 Ac	thus.		App token available:					
Q CO01005		Personal data						Password:					
	+ 🛛 11		S	ave Cancel	11 V	+						Save Cancel	

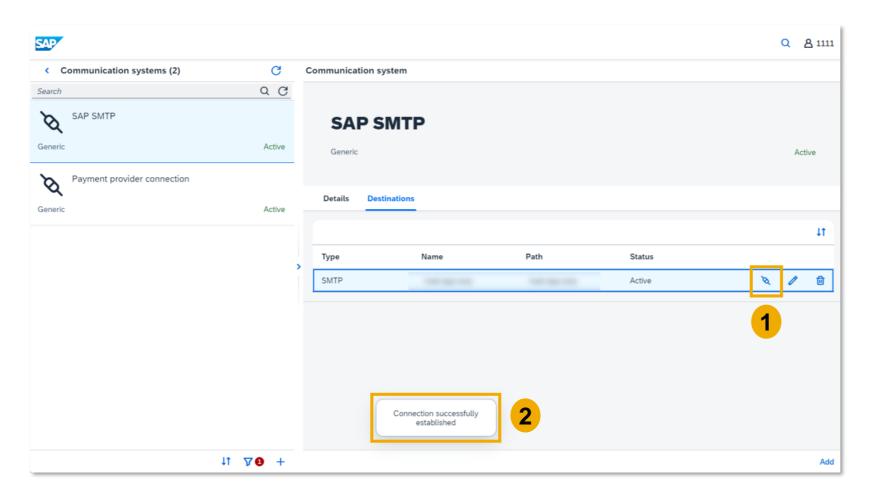
#### Feature

- In SAP Customer Checkout manager, you have the possibility to enter on several places an email address, e.g. in the **Email configuration** app, **Receipts** app,, **Customers** app and **Customer users** app
- With version 2.0 FP18, the email address is now validated when you enter the data
- When entering invalid data, a message is shown to enter a valid value (1) (2) (3) (4)

#### Benefits

 Improved usability when entering invalid data

### Communication Systems – New Ping Available to Check Connection for SMTP



#### Feature

- In the Communication systems app, when you have added a communication system of type SMTP, it is now possible to trigger a ping and check the connection to the destination system
- Once you select "Check connection" (1), the information is shown if the connection was successfully established (2)

#### Benefits

Check if the connection to the SMTP server has been establishedd correctly with one click

### Personal Data Disclosure – New Emails Tab Available for Customers

sap									Q	Admin
<	Persona	al data disclosure:	Customer							
	C001	<b>L202</b> er						1		
	Details	Additional fields	Alternative IDs	User defined fields	Receipt customer data	Receipts	Gift cards Emails			
	Туре		То		Subject		Status	Sent at		
	Receipt cor	nfirmation	alison.walter	@gmail.com	Receipt confirmation T2	18100001121	Processing retry			
	Receipt cor	nfirmation	alison.walter	@gmail.com	Receipt confirmation T2	18100001122	Processing retry	2		
	Receipt cor	nfirmation	alison.walter	@gmail.com	Receipt confirmation T2	18100001091	Processing retry	-		
										Download


#### Feature

- In the Personal data disclosure app of the SAP Customer Checkout manager, there is a new tab available for customers and customer users: *Emails* (1)
- Here you can see all the email transactions of the according customer and customer user, e.g. receipt confirmation which was sent by email to the customers (2)
- You can select the subject and get redirected to the email outbox details

#### Benefits

 More transparency for the data privacy officer to track all email transactions of customers and customer users

# **Enhancements in Mobile Order**



# Enhancements in Mobile Order Support for 3D Secure for Computop Payments

SAP	Ē ₫ Ξ	Kartenzahlung
Wie möchtest du b	bezahlen?	VISA 🥌 Diese Seite ist mit Daten zu schützen
Bitte wähle einen Zahlweg.	1	Kartenmarke Visa
VISA Magaad     Meine Zahlungs     Bestellungen m	sdetails für spätere erken	Kartennummer Gültig bis Monat / Ja
Kreditkarte (Payone)		06
Paypal (Payone)		•••• Name auf der Karte
● ▶ bluecode		
G Pay		ECAN CONSTRUCT
By clicking on "Continue" you c TEST terms and conditions.	agree to the general	
Zurück	Kostenpflichtig bestellen	

Kartenzahlung	Challenge Form
VISA OUR Diese Seite ist mit SSL verschlüsselt, um Ihre Daten zu schützen.	Cardholder Account Number: 400001******8323 Merchant Name: Computop GmbH Purchase Amount: 7.60 EUR Purchase Date: 2023-11-28 14:20:23
Kartenmarke	Please enter the sent OTP Code
Visa 🔹	
Kartennummer	Code Cancel Pay
Gültig bis Monat / Jahr	
06 - 2031 -	
Kartenprüfnummer	
•••	
Name auf der Karte	
Test User	
VISA Prestaver	
Bestätigen	

#### Feature

- In Mobile Order, it is now possible to process 3D secure credit card payments
- When you have added items into the basket, proceed to the payment screen and select e.g. VISA/ MasterCard as payment method (1), you get redirected to the Computop page to enter all credit card data (2)
- When confirming all entered data, you get to the 3D secure page where you have to enter a PIN or OTP code (3)

#### Benefits

 Secure payments for end-customers with 3D secure in Mobile Order

# **Mobile Order**

### Identity Provider – Upload Image for OpenID Connect Authentication

			SAP. 6 Ô
SAD		Q <u>A</u> Admin	
< Communication arrangements (4)	3	Outbound service	
Search Q	C		
Generic System		G OpenID Connect authentication	Herzlich willkommen!
Generic Ac	tive		
Email System		Details Configuration	E-Mail-Adresse eingeben
	tive		
SAP 5/4HANA SAP 5/4HANA AG	tive	General data	Kennwort eingeben 💿
A Google reCantcha			
Google reCaptcha CAPTCHA Service Inac	>	Service name: OpenID Connect authentication Destination type: HTTP/HTTPS	Anmeldedaten merken
CAPIERA Service Inac	tive	Status: Inactive v	_
		Administrative data	Anmelden
		Created at: Oct 10, 2023, 9:22:08 AM	
		Created by: Admin (Admin)	Kennwort vergessen?
		Modified at: Oct 10, 2023, 9:22:08 AM	oder
		Modified by: Admin (Admin)	3 G Über Google anmelden
↓t ∇	+	Upload image Edit	Über Apple anmelden
		Upload image (Maximum 15 MB)	
		Ir OK Cancel	

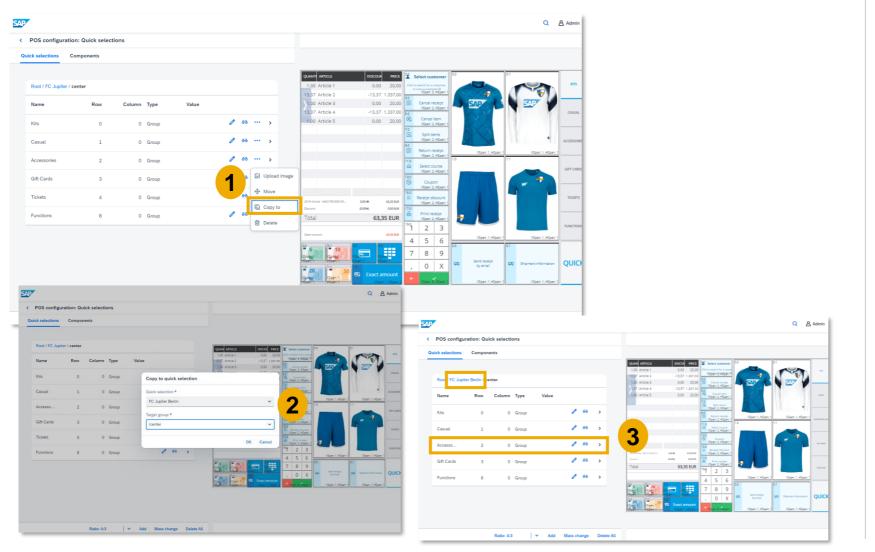
#### Feature

- In the **Communication arrangements** app, you can upload an image for the **OpenID Connect authentication** outbound service which will be displayed in the Mobile Order UI when endcustomers sign-in
- Choose the according identity service, and select "*Upload image*" (1)
- Upload the image as needed for the identity provider (2)
- The icon is shown accordingly in the Mobile Order UI (3)
- Please be aware that for Apple you cannot upload an image; this is automatically taken

# **Enhancements in Quick Selections**



# Enhancements in Quick Selections Quick Selections – New Option 'Copy to' Available

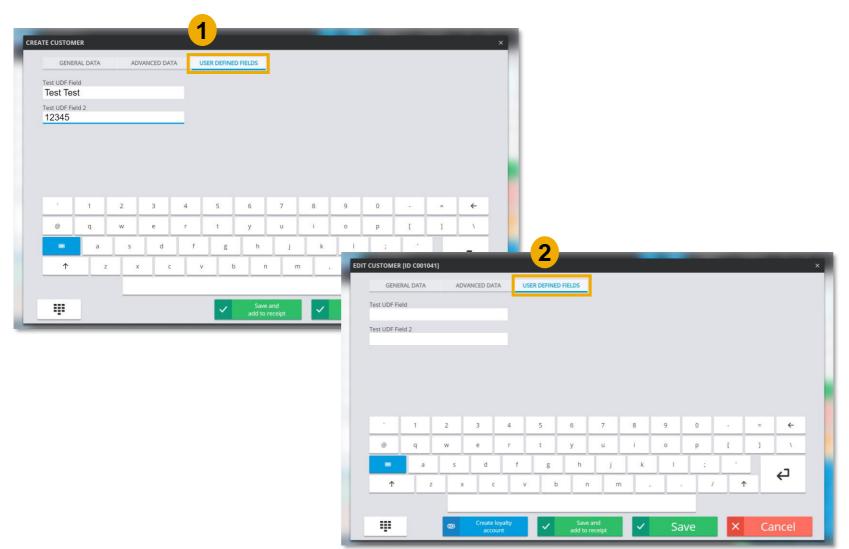


#### Feature

- In the **Quick Selections** app, there is a new option available for quick selection groups:
  - **Copy to** (1): Enables you to copy an existing quick selection group to another quick selection configuration
- Choose a quick selection group, choose "*Copy to*" (1), and enter the quick selection configuration where you want to copy the existing group to (2)
- The quick selection group is copied to the other quick selection configuration (3)

### **Enhancements in Quick Selections**

### Quick Selections – Display User Defined Fields for Customers



#### Feature

- With version 2.0 FP17, you can now also set user-defined fields in the new user interface when creating new customers, or editing existing customers
- Choose the function button "*Create customer*" or "*Edit customer*", and select the tab "User defined fields" (1) (2)
- Edit the fields, as needed and save your changes

#### Benefits

 Extended functionalities in the new user interface which were existing in the old user interface

## Enhancements in Quick Selections Quick Selections – New Text Component Type Available

SAP															Q Admin					
<	POS configuration	on: Quick s	elections																	
Q	uick selections	Components																		
			Search	Q	C	ţ٢														
	Name	Туре	Provided by				1	• • 1 1 2 2	ARTICLE ARTICLE Article 1 Article 2			ANTIT UNIT 1,00 EA 1,00 EA	UNIT PRI D 13,37 9,99	0,00 13,37 12	ipt ID: TEST-100001429 Fist: Food&B <b>Esperage, His</b> pelar# John Doe					
	Default info box	Text		ı	٦	Û	>	3 3	Article 3 Article 4			1,00 EA 1,00 EA	5,95 5,00	0.00 5.35	rower, ic: cool202 trreet 1 G Testoty VSpan: 2, HSpan: 2					
	Default receipt	Receipt		I	٦	Û	>	∑							4 5 6 7 8 9					
	Default receipt reta	il Receipt		I	G	Û	>								, 0 X					
															5 10 15 - YSpan: 2 HSpan: 2 4 - HSpan: 2 HSpan: 2					
								5,4		SAP				h.					a	Admin
									0,00 %		POS config	guration	: Quick se	elections						
								0:0 VSplain	0:1 Receipt de VSpan: 1,	Qui	ck selections	s Con	nponents							
								HSpan 1:0 VSpan HSpan		-			·							
								HSpan	:1 HSpan:1	-			Sea	rch			QUANTI UNIT		u pouce Bessipt	ID: TEST-100001429 t: Food &Bapanage BSpratar2
													_		New component		1,00 EA 1,00 EA	13,37 0,00 9,99 0,00	0 13,37 0 19,98 12 Joh	t: Food@Biperage/BSprater2
											Name	т <u>і</u>	ype	Provided b.	Type:*	2	1,00 DA 1,00 DA	5,95 0,00	0 15,00 12345 Test	VSpan: 2, HSpan: 2 2 3
											Default info I	box Te	ext		Text	~			4	
_				Ratio: 4	4:3	<u> </u>	✓ Add	-			Default recei	ipt R	leceipt		Name:* Info Text Box				,	8 9 0 X
											Default recei	ipt R	leceipt		Text: *				<del>د</del> ۲	VSpant 6, HSpant 2
										_	retail				\${salesItem.description} \${salesItem.salesPerson.name	}			VSpan Hopan	2 Span: 2
																	Total Open amount		48,87 EUR VSpan	50
													here				OMER OMNI-CH		CEIPT	12:1 2. VSpan 2
											a		utes			Save Cancel	fereist VSpans-9, set	0:5 0.6 VSpan: 1 VSp HSpan: 1 HS	parts-fijs Kenn 14:0	Exact amount
												ne	eded			1:0 VSpan: 1;:*** HSpan: 1 HSpan: 1 1:1 1:2 VSpan: 1;:*** HSpan: 1 HSpan: 1 HSpan: 1	an: 1 HSpan: 1	1:5 VSpan:,1, HSpan: 1	+	VSpan: 2, HSpan: 2 Quick,Selection: 2
PUB	LIC														Ratio: 4:3 🗸 🖌 Add					

#### Feature

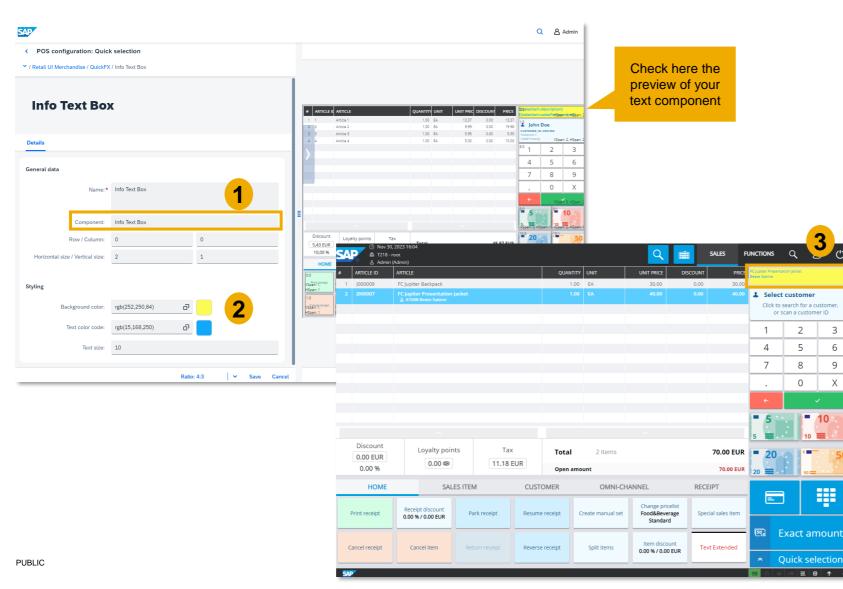
- In the Quick selections app, there is a new component type available: *Text* (1)
- This text component can be used to display any text or as placeholder variables to show additional information for the selected receipt; they can be also used to show information in the SALES screen which was developed via plug-ins
- By default the "Default info box" text component is delivered
- In the SAP Default Retail UI quick selection configuration this text component is used to show the receipt ID and according pricelist
- Choose "Add" and enter all relevant data (2)

#### Benefits

 Flexibility to add individual text components to your quick selection configuration

# Enhancements in Quick Selections

### Quick Selections – New Styling Options for Text Type Component



#### Feature

- In the **Quick Selections** app, you can navigate to a quick selection configuration and add the previously created text type component to the quick selection configuration (1)
- There is a new "*Styling*" section available (2)
- Here you can select a background color, a text color code, and enter the text size for the text component (2)
- When you synchronize the quick selection in your POS system, the text component is shown accordingly in the SALES screen (3)

#### Benefits

 Adjust the style of your text component to your needs

# New Retail User Interface



## New Retail User Interface SALES – Optimized Create and Edit Customer Pop-Up Dialog

GENERA	DATA	ADVA	NCED DAT	A US	ER DEFINED	FIELDS					1		
Customer cal	egory	Custome	r group	Col	untry/Regio	n		State	Phon	ne no.			
Person	~	Please sei	lect	~ Un	ited States	ŝ.	~	NY 🗸					
<sup>Title</sup> Ms.				Str Gt	<sub>eet</sub> h Avenu	e		ouse No. 101	Mobi	ile no.			
First name Alison					code 23456	City	ew Yorl	¢	Emai	I			
Last name				Da	te of birth				Cons	ent docum	ent version		
Walter				Da	y ~	Month	~ Ye	ear 🗸		-			~
8	1	2	3	4	5	6	7	8	9	0			÷
@	q	w	e	ŗ	t	У	u	i	0	р	ſ	]	١
	a	s	d	f	g	h	J.	k	T	;	,		
<b>^</b>	z	×	c	v	b	n	п	ı ,	1		1		<b>₽</b>

<u></u>	Save and add to receipt	GENERAL DATA ADVANCED DATA USER DEFINED FIELDS
		Customer category         Customer group         Country/Region         State         Phone no.           Person         -         -         V         United States         V         NY         V
		Title         Street         House No.         Mobile no.           Ms.         ~         6th Avenue         1101
		First name         Zip code         City         Email           Alison         123456         New York         alison.walter@gmail.com
		Last name     Date of birth     Consent document version       Walter     Day     Month     Year     Consent document version
		`     1     2     3     4     5     6     7     8     9     0     -     =     €       @     q     w     e     r     t     y     u     i     o     p     []     \
		a s d f g h j k l ; '
		↑     z     x     c     v     b     n     m     ,     /     ↑
		Greate loyally     Save and     account     Save and     add to receipt     Save     Save     Cancel
		Cancel     Cancel     Cancel     Cancel     Cancel     Cancel     Cancel

#### Feature

- In the SALES screen, the pop-up dialog to create a customer profile has been optimized (1)
- Furthermore, the pop-up dialog to edit a customer profile has also been optimized (2)
- The fields available to enter the customer data have been adjusted to ensure a harmonious design

## Benefits

 Improved pop-up dialog to create and edit customer profiles

## New Retail User Interface SALES – Optimized One-Time Customer Pop-Up Dialog

	_			×						
Customer category	Country/Region	Phone no.								
Person ~	Germany	01513645687	2	_						
First name	Street House No.	Email								
Julia	Goethestrasse 12			_						
ast name Williams	Zip code City 69190 Walldorf	Consent documen	version	~						
Williams		-		~						
	Address name 2	Tax ID								
	Address name 3									
, <u>1</u> 2 3 4	5 6 7 8	9 0		÷						
@ q w e r	t y u i	o p	[ ]	<u>\</u>						
a s d	f g h j k	i a	· •	- L						
↑ z x c	v b n m ,	. 1	<u>↑</u>							
		<ul> <li>○ Nov 24, 2</li> <li>▲ T218 - re</li> <li>&amp; Admin (J</li> </ul>	ot				Q 🖬	SALES	FUNCTIONS	م <u>ب</u> ۳
U.		# ARTICLE ID	ARTICLE			ANTITY UNIT			Receipt ID: T	218100001119 od&Beverage Standard
		1 J000008 2 J000009	FC Jupiter Stadium Jacket FC Jupiter Backpack			1.00 EA	80.00 30.00	0.00 80.00 0.00 30.00	🕹 🛛 Julia V	
									1	2 3
									4	5 6
									7	8 9
									•	0 X
									÷	×
									<b>5</b>	
		Discount 0.00 EUR	Loyalty points	Tax	Tota	al 2 items		110.00 EUR	= 20	50
		0.00 %	0.00 @	17.56 EU	R Open	n amount		110.00 EUR	20	50 - 20
		HOME	SALES	ITEM	CUSTOMER	OMNI-CHA	NNEL	RECEIPT		3
									=	
		Print receipt	Receipt discount 0.00 % / 0.00 EUR	Park receipt	Resume receipt	Create manual set	Change pricelist Food&Beverage Standard	Special sales item		
		Print receipt Cancel receipt		Park receipt	Resume receipt Reverse receipt	Create manual set	Food&Beverage	Special sales item	<b>[</b> ]	Exact amount

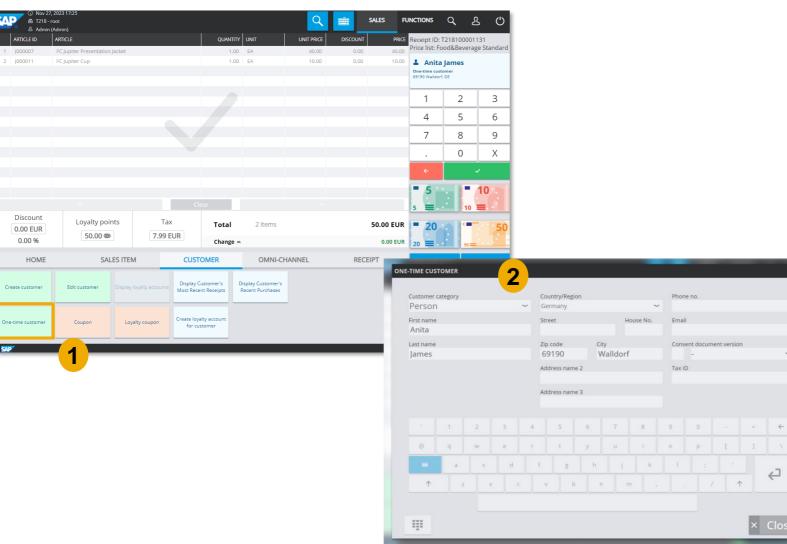
#### Feature

- In the SALES screen, the pop-up dialog for entering one-time customer information has been improved (1)
- The fields available to enter the one-time data have been adjusted to ensure a harmonious design
- After saving the one-time customer information, the data is displayed accordingly in the customer field (2)

## Benefits

 Improved one-time customer pop-up dialog

## New Retail User Interface SALES – Display One-Time Customer Information for Posted Receipt



#### Feature

- When posting a receipt with an onetime customer attached, you can now select the **One-time customer** function button (1), and the information is shown again (2)
- In previous versions of SAP Customer Checkout, it was not possible to view the one-time customer information of posted receipts
- The fields are only displayed and cannot be edited

## Benefits

Improved one-time customer information even for posted receipts

## New Retail User Interface CONFIGURATION – New Drawback Dialog Section Available

SAP	SALES	CASH-IN/CASH-OUT	DAY-END CLOSING	CASHING-UP	DATA PRIVACY R	RECEIPT EXPORTS			Admin Nov 27 - 11:13 -	Q 🛱 (	$\bigcirc$				
Synch	ronization	POS system	Accounting	Sales	Currency	Quick selection	Dialog settings	Technical	Hardware	Integration					
User	Roles	Additional field	ls Plug-ins	About											
			Use the redu	ced tax rate by	default: O OF	7									
			Show Add-Pager Dia												
			istomer email addres												
			Dialog for Materials												
		Maximum value for s	Ingle sales items and Issue change in hon												
	(	Confirm delivered qua													
			Customer	required for s	hipment: O OF	4					ı II				
			Shipment to o	customer addr	ess only: O OF	<b>1F</b>									
				Standard recei				$\sim$							
AI	low combinat	ion of sales items and	l business document	s (e.g., invoice not	es, etc.):										
			Verification for I			erification		$\sim$			1 II.				
		Show cursor	for text input fields a	nd allow text s	election: ON (	9									
Dr	awback dial	og	Show drawback	k dialog after p Enable print Enable email	function: ON (					CHAI	NGE		Tota	l amount	120.00 EU
													1010	amount	120.00 20
													Paid		120.00 EU
													Cha	nge	0.00 EU
										2	3	Email	4	Print	× Close

#### Feature

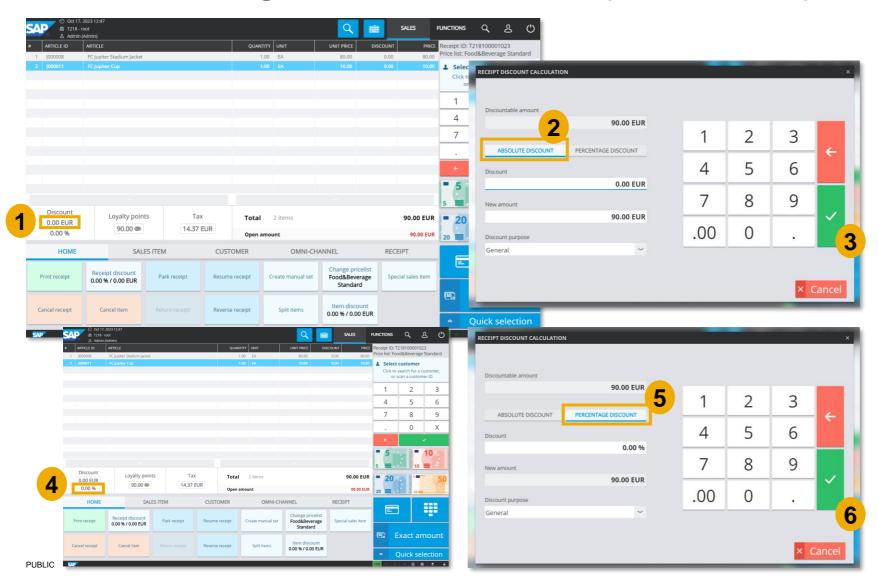
- In the Configuration settings, there is a new section available: Drawback dialog (1)
- Here you can maintain further options to be enabled when the drawback dialog is shown after payments in SAP Customer Checkout
- You can Enable print function, and Enable email function
- When you have enabled those fields, after performing a payment in the SALES screen of SAP Customer Checkout, the Email and Print function buttons are shown in the drawback dialog (2)

#### **Benefits**

Optimized usability to send receipt by email ٠ and print out receipt with one click

## New Retail User Interface

SALES – Selecting the Discount Field to Open the Receipt Discount Pop-Up Dialog



#### Feature

- In the new Retail user interface, it is now possible in the SALES screen to click on the Discount area, and the receipt discount pop-up dialog opens
- When you click on the discount absolute amount (1), the pop-up dialog opens and the Absolute discount tab is pre-selected (2)
- You can enter the discount amount, and confirm to proceed (3)
- When you click on the discount percentage amount (4), the pop-up dialog opens and the **Percentage discount** tab is pre-selected (5)
- You can enter the discount amount, and confirm to proceed (6)

## Benefits

 Simplified and optimized handling when entering discount absolute or percentage amount in the new Retail UI

## New Retail User Interface SALES – New Button Available to Mark Day-End Closing as Transmitted

			_			_				
OSING						×				
BASIC SEARCH	ADVA	ANCED SEARCH								
search				٩	Search					
ing ID	Opened at	Closed at	Status	Closing-Type	Trans	smit				
1003	Oct 17, 2023 15:20:42	Oct 17, 2023 15:24:08	Closed	Final closing						
1002	Oct 17, 2023 15:17:42	Oct 17, 2023 15:20:42	Closed	Final closing	×					
1001	Oct 17, 2023 15:11:19	Oct 17, 2023 15:17:42	Closed	Final closing	~					
1000	Oct 2, 2023 15:12:55	Oct 17, 2023 15:11:18	Closed	Final closing	~					
4 results)				DAY-EN	ND CLOSING					
			"		BASIC SEARCH	ADV	ANCED SEARCH			
					BASIC SEARCH	101				
V Mark a transmit	s ted 🖌 Repost	🖨 Print	& Generate DSFINV-K	Ful	l-text search				٩	Search
				Day-e	end closing ID	Opened at	Closed at	Status	Closing-Type	Transn
					000001003	Oct 17, 2023 15:20:42	Oct 17, 2023 15:24:08	Closed	Final closing	
				T218	000001002	Oct 17, 2023 15:17:42	Oct 17, 2023 15:20:42	Closed	Final closing	×
				T218	000001001	Oct 17, 2023 15:11:19	Oct 17, 2023 15:17:42	Closed	Final closing	~
				T218	000001000	Oct 2, 2023 15:12:55	Oct 17, 2023 15:11:18	Closed	Final closing	~
				Page	1 of 1 (4 results)		«	»		
							N.			
					V Mark as transmitte	ed 🖌 Repost	🖨 Print	Generate DSFinV-K	Display	X Close

#### Feature

- In the Search screen of SAP Customer Checkout, when you select Day-End closing, all dayend closings posted from this POS system are displayed
- You can select a day-end closing which is not marked as "Transmitted" (1), and select the button "Mark as transmitted"(2)
- The day-end closing is marked accordingly (3)

## **Benefits**

- Simplified handling to mark day-end closing receipts as transmitted
- Extended features in the new Retail UI which were supported in the old UI

DAY-END CLO

Full-text se

Day-end clos 2180000

T2180000010 T2180000010

T2180000010

Page 1 of 1 (4

## New Retail User Interface SEARCH – New Option to Send Receipt by Email

							×								
BASIC	SEARCH	ADVANCE	D SEARCH												
Full-text search	7				م Se	arch									
Receipt ID	Customer	Type code	Business transaction da Gross	s payment amount Currency	Receipt status	Tr	ansmi								
T218100001021		Direct sale	Oct 16, 2023 15:50:17	65.00 EUR	✓ Posted	×									
T218100001020		Direct cale	Oct 12, 2023 13:16:02	210.00 EUR	✓ Posted	×									
T218100001019	~	Mark as transmitted	Oct 10, 2023 16:09:35 5 days 23 hours 40 minutes ago	100.00 EUR	✓ Posted	~									
T218100001018		uansmitted	Oct 10, 2023 16:09:28	140.00 EUR	✓ Posted	~									
T218100001017	1	Repost	Oct 10, 2023 16:09:20 5 days 23 hours 41 minutes ago	240.00 EUR	✓ Posted	~									
T218100001016	Lec	Doopoop	Oct 9, 2023 16:27:22	70.00 EUR	✓ Posted	~									
T218100001015	CODITOT Elet CODITOT	Reopen	Oct 9, 2023 16:26:29	95.00 EUR	✓ Posted	~									
T218100001014	Kar	Сору	Oct 9, 2023 16:26:12	385.00 EUR	✓ Posted	~									
T218100001013	Nic		Oct 9, 2023 16:25:40	170.00 EUR	✓ Posted	~									
T218100001012	٩	Show	Oct 9, 2023 16:19:28	40.00 EUR	d Dorstad			_	_	_	_				
Page 1 of 3 (22 resu	lts)	Email	<b>1</b> « »	Day-end	SEND RECEIPT BY E	MAIL									
			· · · · · · · · · · · · · · · · · · ·		Email address										
		■ Reverse		Details 🖨	test@s		m	2							
					1001(@0	ар.00			·						
											_	~	~		-
					` 1	2	3	4	5	6	7	8	9	0	
							_								-
					` 1 @ q		_	4 r	5 t	б У	7 u	i	0	0 p	1
						w	_								[
					@ q	w	e s d	r	t g	y h	u j	i k	0	p ;	
					@ q	a w	e s d	r f	t g	y h	u j	i k	0	p ;	
					@ q	a w	e s d	r f	t g	y h	u j	i k	0	p ;	

#### Feature

 $[\times]$ 

= ←

 $\uparrow$ 

× Cancel

ſ

- In the Receipt SEARCH screen of SAP Customer Checkout, there is a new option available when you select a receipt: *Email* (1)
- When you choose this option you can send the receipt by email
- In the pop-up dialog, enter the email address of the customer (2), and choose *Done* to confirm (3)
- This option is only available for posted receipts
- Cancelled and new receipts cannot be sent by email

#### Benefits

• Simplified handling to send receipts by email via the Search screen

## New Retail User Interface SALES/ SEARCH – Extended Receipt Header Details (1/2)

Admin (Admin)					functions Q	<u>ዲ</u> ር			
ITY ARTICLE	DISCOUNT PRICE	Michel Str		ITEM PAYMENT CUS	TOMER OTHER				
00 FC Jupiter Keeper Kit 00 FC Jupiter Training Kit	0.00 70.00		·			KITS			
.00 FC Jupiter Kit Shorts	0.00 30.00		receipt	ceipt 🛱 Receipt 😭 Apply def	ault 🚓 Apply reduced				
			Cancel re	discount III tax rate	e 🔲 tax rate	CASUAL			
		Cancel							
		- Split it	ems 2	ales 🟫 Assign 🏦 Apply tax	rate 🔁 Write text note				
				n warehouse		ACCESSORIES			
		Return r			_	·			
	1	Select c	ourse 😑 Display he	sader 🖀 Select receipt 👗 Print rece	eipt 00 Split/merge				
		S Coup				GIFT CARDS			
Clear	~	Cont							
rticle - T218100001022 140.0	0 @ 140.00 EUR (0.00%) 0.00 EUR	🐻 Receipt d	liscount – Split ite	ms 👃 Add one-time customer	teipt 😨 Return receipt by ID	TICKETS			
y discount al	0.00 @ (0.00 EUR) 140.00 EUR	🖨 Print re	eceipt			·			
Card: VISA	140.00 EUR								
	140.00 201		<b>A A A A</b>	1. A. D					
n amount	0.00 EUR	1 2	3 Park rec	eipt 🖾 Resume receipt 🛞 Coupor	-			_	
n amount RECEIPT DETAILS	0.00 EUR		3	3		DAY-END CLOSING	4		_
RECEIPT DETAILS     General Lots Acom		TAX ITEMS RES AND SERV	3	eipt A Resume receipt O Coupon	×		001000		-
	0.00 EUR		3	3		DAY-END CLOSING	001000		-
amount RECEIPT DETAILS GROWN, SIGN ACCOM- 201 ID	0.00 EUR		ACCOMAGE FRAMENTITIME Day-end closing ID	3	×	DAY-END CLOSING Day-end closing : T2180000	001000	Target	
emount RECEIPT DETAILS Construction and an anomalian and an	0.00 EUR		Act coulds: Provent make Day-end closing ID Follow-up receipt ID	1218000001000	×	DAY-END CLOSING Day-end closing : T218000 SUMMARY TAX DETAI CASH	LS COUNT OF CASH	Target 0.00	Differe
emount RECEIPT DETAILS Construction and an anomalian and an	0.00 EUR		Act coulds: Provent make Day-end closing ID Follow-up receipt ID	3	×	DAY-END CLOSING Day-end closing : T2180000 SUMMARY TAX DETAI CASH CARDS American Express	001000 LS COUNT OF CASH Actual 0.00 0.00	0.00	(
Amount RECEIPT DETAILS Comparison of the second s	0.00 EUR		Act coulds: Provent make Day-end closing ID Follow-up receipt ID	1218000001000	×	DAY-END CLOSING Day-end closing : T2180000 SUMMARY TAX DETAI CASH CARDS American Express VISA Master Card	001000 LS COUNT OF CASH Actual 0.00 0.00 0.00 0.00	0.00 0.00 0.00 0.00	(
RECEIPT DETAILS     Constraints     Const	OUNCE LINIX         DALES ITALIS         OUNCE LINIX         OUNCE LINIX		Recorded Realist must Day-end closing ID Follow-up receipt ID Substatus Subtype code	1218000001000	×	DAY-END CLOSING Day-end closing : T2180000 SUMMARY TAX DETAI CASH CARDS American Express VISA	001000 LS COUNT OF CASH Actual 0.00 0.00 0.00	0.00	(
Amount	OUNCE LINIX         DALES ITALIS         OUNCE LINIX         OUNCE LINIX		ect courses reveer ress Day-end closing ID Follow-up receipt ID Substatus	1218000001000	×	DAY-END CLOSING Day-end closing : T2180000 SUMMARY TAX DETAI CASH CARDS American Express VISA Master Card	001000 LS COUNT OF CASH Actual 0.00 0.00 0.00 0.00	0.00 0.00 0.00 0.00	
Coriginal receipt ID     Status     Type code     Reverse receipt	OUNCE LINIX         DALES ITALIS         OUNCE LINIX         OUNCE LINIX	Deritadi RESPECTION	Recorded Realist must Day-end closing ID Follow-up receipt ID Substatus Subtype code	T218000001000	×	DAY-END CLOSING Day-end closing : T2180000 SUMMARY TAX DETAI CASH CARDS American Express VISA Master Card EC GIFT CARD	001000 LS COUNT OF CASH Actual 0.00 0.00 0.00 0.00	0.00 0.00 0.00 0.00	(
Amount	DOUDE Level         DALES FINES         DALES FINES	Deritadi RESPECTION	EL COMES PARENT THIS Day-end closing ID Follow-up receipt ID Substatus Subtype code Sales person	T21800001000 Not returned	×	DAY-END CLOSING Day-end closing : T2180000 SUMMARY TAX DETAI CASH CARDS American Express VISA Master Card EC	001000  LS COUNT OF CASH Actual 0.00 0.00 0.00 0.00 0.00 0.00 0.00 0.	0.00 0.00 0.00 0.00 0.00 0.00	
Amount	0.00 EUR       3425 TIME       2       7       7218100001022       6       9    1	Deritadi RESPECTION	econes revent the Day-end closing ID Follow-up receipt ID Substatus Subtype code Sales person Remote calculated Payment net amount	117.64 EUR	×	DAY-END CLOSING Day-end closing : T2180000 SUMMARY TAX DETAI CASH CARDS American Express VISA Master Card EC GIFT CARD PAYMENT ON CREDIT DAY-END CLOSING OVERVIEW	001000 LS COUNT OF CASH Actual 0.00 0.00 0.00 0.00 0.00	0.00 0.00 0.00 0.00 0.00	( ( ( ( ( ( ( ( ( ( ( ( ( ( ( ( ()))))))
Amount RECEIPT DETAILS Control of the service of	0.00 EUR       3425 TIME       2       7       7218100001022       6       9    1	Deritadi RESPECTION	Relowes Rower mus Day-end closing ID Follow-up receipt ID Substatus Subtype code Sales person Remote calculated	117.64 EUR	×	DAY-END CLOSING Day-end closing : T2180000 SUMMARY TAX DETAI CASH CARDS American Express VISA Master Card EC GIFT CARD PAYMENT ON CREDIT DAY-END CLOSING OVERVIEW Tip Cash balancing	001000  LS COUNT OF CASH Actual 0.00 0.00 0.00 0.00 0.00 0.00 0.00 0.	0.00 0.00 0.00 0.00 0.00 0.00	) ) ) ) ) ) , , , , , , , , , , , , , ,
amount	0.00 EUR       0.00 EUR	Deritadi RESPECTION	CLOWER PAYERT THE Day-end closing ID Day-end closing ID Follow-up receipt ID Substatus Substype code Sales person Remote calculated Payment net amount Payment tax amount Payment gross	117.64 EUR	×	DAY-END CLOSING Day-end closing : T2180000 SUMMARY TAX DETAI CASH CARDS American Express VISA Master Card EC GIFT CARD PAYMENT ON CREDIT DAY-END CLOSING OVERVIEW Tip Cash balancing Cash transfer Carryover of remaining amount	001000 LS COUNT OF CASH Actual 0.00 0.00 0.00 0.00 0.00 0.00 0.00	0.00 0.00 0.00 0.00 0.00 0.00	An
A amount RECEIPT DETAILS Conservation and an amount Conservation and amount Conservation and amount Conservat	0.00 EUR       0.00 EUR	Deciting RESPECTION	ed Joaket Teale Day-end closing ID Follow-up receipt ID Substatus Subtype code Sales person Remote calculated Payment net amount Payment tax amount	T218000001000         3           Not returned         117.64 EUR           2236 EUR         2236 EUR	×	DAY-END CLOSING Day-end closing : T2180000 SUMMARY TAX DETAI CASH CARDS American Express VISA Master Card EC GIFT CARD PAYMENT ON CREDIT DAY-END CLOSING OVERVIEW Tip Cash balancing Cash balancing Cash transfer	001000 LS COUNT OF CASH Actual 0.00 0.00 0.00 0.00 0.00 0.00 0.00	0.00 0.00 0.00 0.00 0.00 0.00	Ân

#### Feature

- The receipt header details view has been enhanced
- When you post a receipt (1), and choose "*Display header details*" (or you search for the details in the Receipt search view) (2), there are more details displayed
- In the General data tab, you can see a magnifying glass next to the Day-end closing ID field (3)
- Choose the icon to get more details on the respective day-end closing, and to see to which day-end closing the selected receipt belongs to (4)

## New Retail User Interface SALES/ SEARCH – Extended Receipt Header Details (2/2)

T DETAILS							
NERAL DATA ADDITIO	NAL DATA SALES ITEMS TAX	TTEMS FEES A	ND SERVICE CHARGES	PAYMENT ITEMS	COUPONS		
tic Article	Description	Quantity	Unit	Unit price	Gross amoun	Discount	Discount %
1 J000002	FC Jupiter Keeper Kit	1.00	EA	70.00	70.00	0.00	0.00
2 J000004	FC Jupiter Training Kit	1.00	EA	40.00	40.00	0.00	0.00
3 J000003	FC Jupiter Kit Shorts	1.00	EA	30.00	30.00	0.00	0.00
	~				~		
RECEIPT DET				_	~		× Close
GENERAL DATA	AILS ACOTIONE SATA SALES (TBIS	TAXITEMS	PES AND SERVI		Exchange r		-7
	AILS ACOTIONE SATA SALES (TBIS	TAX ITEMS		ce owneds reader eign currency 140.00 EUR	Exchange r 1.00	ate Amou	× Close
GENERAL DATA	AILS ACOTIONE SATA SALES (TBIS	TAXITEMS		eign currency	Exchange r	ate Amou	
GENERAL DATA	AILS ACOTIONE SATA SALES (TBIS	TAUTERS		eign currency	Exchange r	ate Amou	
GENERAL DATA	AILS ACOTIONE SATA SALES (TBIS	3xrmas		eign currency	Exchange r	ate Amou	
GENERAL DATA	AILS ACOTIONE SATA SALES (TBIS	54/194		eign currency	Exchange r	ate Amou	
GENERAL DATA	AILS ACOTIONE SATA SALES (TBIS	2471 142		eign currency	Exchange r	ate Amou	
GENERAL DATA	AILS ACOTIONE SATA SALES (TBIS	56/196		eign currency	Exchange r	ate Amou	
GENERAL DATA	AILS ACOTIONE SATA SALES (TBIS	201102		eign currency	Exchange r	ate Amou	
GENERAL DATA	AILS ACOTIONE SATA SALES (TBIS	Junitadi Jun		eign currency	Exchange r	ate Amou	
GENERAL DATA	AILS ACOTIONE SATA SALES (TBIS	5x/mer		eign currency	Exchange r	ate Amou	
GENERAL DATA	AILS ACOTIONE SATA SALES (TBIS	aumus		eign currency	Exchange r	ate Amou	
GENERAL DATA	AILS ACOTIONE SATA SALES (TBIS	su ribe		eign currency	Exchange r	ate Amou	
GENERAL DATA	AILS SKETTER	su ribe		eign currency	Exchange r	ate Amou	

ALES ITEM DETAILS			
GENERAL DATA ADDITIONAL DATA	A TAXIELAS PRECE ELEMENTS COUPONS	BATCHISERIAL NUMBER FEES AND SERVICE CHARGE	SALES SET COMPONENTS
ID	J000002	Туре	Standard article (1)
Description	FC Jupiter Keeper Kit	Discount purpose	
Tax code	A2 (19.00%)	Discount amount	0.00 EUR
Tax hint code		Unit gross amount	70.00 EUR
Return reason		Gross amount	70.00 EUR
Quantity	1	Total gross amount	70.00 EUR
UoM	EA	Payment net amount	58.82 EUR
Calculated Quantity	0.00	Payment tax amount	11.18 EUR
Calculated UoM		Payment gross amount	
			× Close
PAYMENT DETAILS	8		>
DETAILS	TRANSACTION DETAILS	ADDITIONAL FI	ELDS
Payment method	Card: VISA	Amount foreign currency	140.00 EUR
Status	Confirmed	Exchange rate	1.00000
Reference number		Amount home currency	140.00 EUR
Payment transaction reference ID		Petty cash ID	
Payment terminal ID		Gift card ID	
Additional payment reference			

#### Feature

× Close

- In the **Sales items** tab, you can also select one of the items and choose the magnifying glass (5) to get more details about the respective sales item (6)
- Furthermore, you can choose the Payment items tab, and select the magnifying glass next to the payment method (7)
- All payment details of the receipt are displayed (8)

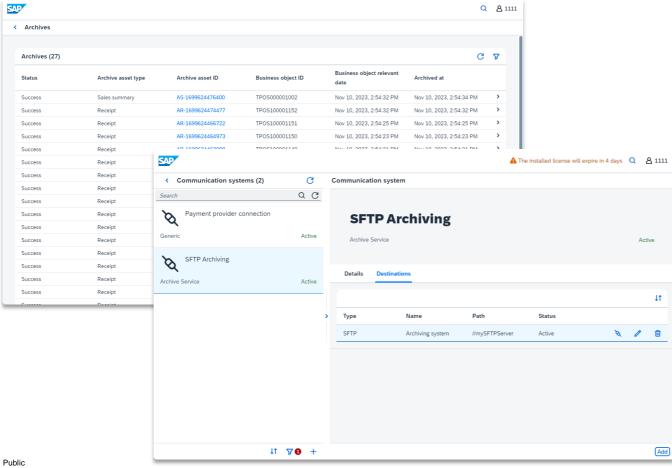
## Benefits

- Extended details about selected receipts with one click
- Get redirected to the day-end closing screen for more information



With version 2.0 Feature Pack 18, the archiving functionality has been enhanced

SAP Customer Checkout manager now supports archiving of sales summaries and additionally archiving in SFTP systems.



#### **Features:**

- Archive receipts and sales summaries in external systems or a middleware
- Archive receipts and sales summaries in SFTP ٠ systems
- New job available for archiving to delete archives ٠

## **Benefits**

Archiving receipt and sales summary data, might enable you to delete obsolete receipts and sales summaries in SAP Customer Checkout manager (which can improve database performance)

## Enhancements in Archiving Considerations



In some countries, the law stipulates specific retention periods for receipts that are posted in POS software. This may mean that receipt data must be retained for a specific period, for example, to be available for audits of accounts.

If the legal requirements consider archiving to be suitable for adhering to retention periods for receipts, you would be able to delete receipt data in SAP Customer Checkout manager that has been archived.

However, following deletion, the receipts cannot be restored. Consider these prerequisites and the applicable legal stipulations when checking whether and how you are allowed to archive and delete receipts

## Communication Arrangements - Archive Sales Summaries

SAP		A The installed licen	se will expire in	
<ul> <li>Communication arrangements (1)</li> </ul>	< Outbound service			
Search Q C SFTP Archiving Archive Service Active	Sales summary	1		
	Details Configuration			
,	Posting configuration Forward sales summary immediately:		· ·	Q 8 111
	Details			
	Details			
+ 07 11	General data		Receipt	
	Archive locatic Archive a Arch POS gr	et type: Receipt on type: HTTP/HTTPS sset ID: AR-1699624461557 ived at: Nov 10, 2023, 2:54:20 PM ooup ID: TGRP tem ID: TPOS	Business transaction date Type code	2 4.20 EUR 2 0 2 0 0 0

#### Feature

- In the Communication arrangements app, you can now archive sales summaries in external system via HTTP/HTTPS and in SFTP systems (1) (2)
- You can archive sales summaries as soon as they are created or run a job to archive them at a specific time
- You can attach a digital copy of the sales summary. Available formats: Plain text, 80mm (PDF) or A4/Letter (PDF)
- You can attach the corresponding DSFinVK-file of your sales summary
- You can retry failed archiving transactions with a job

Public

## Communication Arrangements - Archive Receipts in SFTP Systems

SAP				; Q	8 1111
Communication arrangements (1)	G	<ul> <li>Outbound service</li> </ul>			
Search	QC				
SFTP Archiving		Receipt	1		
Archive Service	Active	//mySFTPServer:22/sales_summaries			
		Details Configuration			
	>				
		General data			
		Service name:	Receipt		
		Destination type:	SFTP	`	<u>/</u>
		Status:	Active	`	_
		Administrative data			
		Created at:	Nov 24, 2023, 11:55:12 AM		
۲ tt	70 +				Edit

### Feature

- It is now possible to archive receipts in SFTP systems (1)
- You can attach a digital copy of the receipt. Available formats: Plain text, 80mm (PDF) or A4/Letter (PDF)
- You can retry failed archiving transactions with a job

Jobs – New Job Available to Delete Old Archives

SAP		Q A Ad	min	
< Jobs				
New job				
General data	1			
Job:	Archiving: Delete archives		<b>~</b>	
Description:	Delete archives older than 5 years			
Scheduling				
Туре:	Immediate		×	
Maximum runtime (in minutes):	55			
Parameters				
Archive asset type:	Receipt		×	
Age of outdated archives (in days):*	1825	SAP		Q Admin
		< Jobs		
		Archiving: Delete arc	hives 2	
		Details Results		
		General data		
		Description:	Delete archives older than 5 years	
		Process ID:	17576@W-PF2F65CA	
		Started at:	11/27/23, 1:34 PM	
		Finished at:	11/27/23, 1:34 PM	
		Maximum runtime (in minutes):	55	
		Status:	Finished	
		Result:	Success	

#### Feature

- In the **Jobs** app, there is a new job available: Archiving. Delete archives (1)
- With this job, you can delete archives of the asset type receipt and sales summary which are older than the given parameters as age of outdated archives (in days)
- After the job has successfully been performed, you can see in the details the result and more information (2)

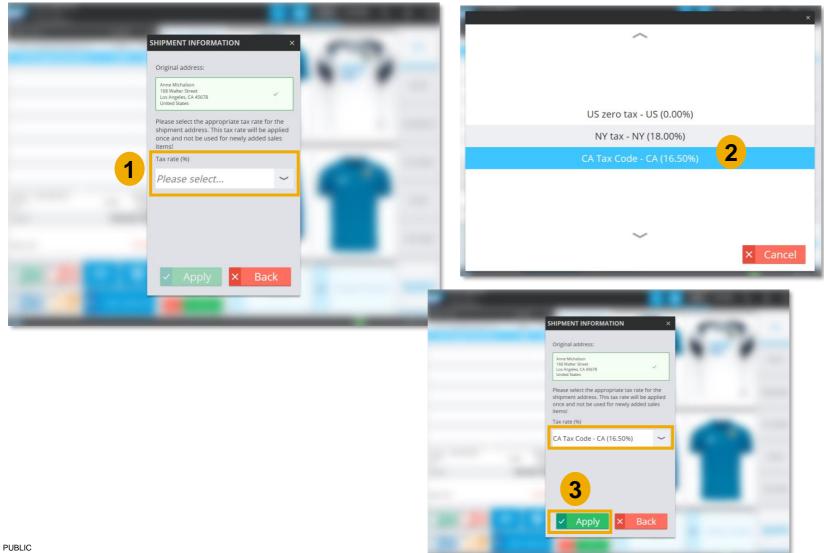
#### **Benefits**

Possibility to clean-up database and get rid of old archives data

# Local Tax Calculation Mode for the United States of America (US)



## Local Tax Calculation Mode for the United States of America (US) SALES – Select Tax Rate when Entering Shipment Information



#### Feature

- When using SAP Customer Checkout in local tax calculation mode for the United Statues of America, you can enter the shipment information for your customer
- In the SALES screen, when you choose "Shipment information", you can now select the appropriate tax rate for the shipment address (1)
- Select the tax rate, e.g. CA tax code (2), and apply the changes (3)
- The tax rate is applied to the receipt and you can perform with the payment
- Please be aware that the tax rate is not applied in the following cases:
  - When you have selected a tax exemption on receipt level
  - When you have selected a tax exemption on sales item level
  - When you have a sales item which is tax free, e.g. gift cards, or tips

## Miscellaneous



## Integration with SAP S/4HANA Organizational Units – New Field Available for Cost Center

SAP	Q <u>A</u> Admir
< Organizational units (6)	POS group
Search Q C	
≜ 2182 - 2182	品 ARENA
🚔 218T - 218T	POS group
> 🖁 AREN - ARENA	
∰ T218 - T218	Details Users Quick selections Price lists Locations Assortments Assigned software
> 🖁 US - US market	General data
🚔 US28 - US28	
	ID: AREN
	Name:* ARENA
	Description: Arena POS Group
	Plant ID: 1000
	Cost center: CCS1010
	Central Receipt Parking Area:
	Administrative data
	Created at: Oct 2, 2023, 2:13:08 PM
+	Save Cance

#### Feature

- In the Organizational units app, there is a new field available for POS groups: Cost center (1)
- This field is relevant when you have SAP Customer Checkout manager integrated with SAP S/4HANA
- Here you can enter the cost center ID of your integrated SAP S/4HANA system

## Benefits

 Improved usability to map and transfer relevant cost center field from the POS system to the SAP S/4HANA system

## Integration with SAP S/4HANA Organizational Units – New Field Available for Alternative POS ID

SAP		Q & Ad
< Organizational units (4)		POS system
Search Q C	$\Phi$	
> 🖁 AREN - ARENA		/≞ T218
🖾 T218 - T218		POS system
> 品 US - US market		
i US28 - US28		Details Users Quick selections Price lists Locations Assortments Software
		General data
		ID: T218
		Name: T218
	;	Description:
		Location:
		Hardware key:
		Serial number:
		Alternative POS ID:
		Administrative data
		Created at: Oct 2, 2023, 2:48:50 PM
		Created by: Admin (Admin)
	+	Delete E

#### Feature

- In the Organizational units app, there is another new field available for POS systems: Alternative POS ID (1)
- This alternative POS ID which you can enter here is also used in the SAP S/4HANA IDoc as POS ID
- At the 1<sup>st</sup> layer, this alternative POS ID is used, then on the 2<sup>nd</sup> layer the alternative POS ID which you can configure in the IDoc generation is used, and as fallback the POS ID (prefix) is used

#### Benefits

 Improved usability to map and transfer alternative POS ID from SAP Customer Checkout manager to the SAP S/4HANA system

## **Integration with SAP S/4HANA**

Communication Arrangements – New Field Available for Sales Business Document Type Code

SAP			Q Admin
Communication arrangements (3)	C	Outbound service	
Search	Q C	http://www.s4hana.sap.123.com:1234/123	
Generic System			
Generic	Active	Details Configuration Field mappings	
Email System		Posting configuration	
Identity service	Active	Forward receipt immediately:	
SAP S/4HANA		IDoc configuration	
SAP S/4HANA	Active	Sales condition type code: PN10	
	د ا	Article type code: ARTN	
		Sales business document type code: DOCN	
		Bundle cash payment items into one ())	
		Distribute header discount to sales items:	
		Concatenate plant id into article id:	
		Send tax information:	
		Send sales item price without tax (net price):	
		Send customer data only for receipts with shipment data:	
	+ 🗸 1		Edit

## Feature

- Another improvement for the integration with SAP S/4HANA has been done for the WPUBON outbound services
- In the Communication arrangements app, there is a new field available for the outbound service WPON: Sales business document type code (1)
- Here you can configure the type code which is used when sending sales business documents to the SAP S/HANA system
- By default the value is **DOCN**
- This *DOCN* type code is generated in the xml IDoc

## **SAP Customer Checkout** DAY-END CLOSING/ Sales Summaries – New Quantity Field Displayed

eturn o reason rdered incorrectly hanged mind issing parts ancelation ales item eversal	Count/ Quantity 4/7.00 2/4.00 1/1.00 1/2.00 Count	-1	Amount 210.00 40.00 80.00 30.00 Amount
o reason rdered incorrectly hanged mind issing parts 	Quantity 4/7.00 2/4.00 1/1.00 1/2.00 Count	-1	210.00 40.00 80.00 30.00
o reason rdered incorrectly hanged mind issing parts	Quantity 4/7.00 2/4.00 1/1.00 1/2.00	-1	210.00 40.00 80.00 30.00
o reason rdered incorrectly hanged mind	Quantity 4/7.00 2/4.00 1/1.00	-1	210.00 40.00 80.00
o reason rdered incorrectly hanged mind	Quantity 4/7.00 2/4.00 1/1.00	-1	210.00 40.00 80.00
o reason rdered incorrectly	Quantity 4/7.00 2/4.00	1	210.00
o reason	Quantity 4/7.00	1	210.00
	Quantity	1	
eturn			Amount
eneral o reason / Price ch	2/0 n*0/0		10.00
1			10.00
iscount	Count		Amount
1000 04100.			090.00
ax total: ross sales:	3/9.02		690.00
ax total:	579.82		110.18
2 (19.00%)	579.82		110.18
ax type (%)	Net		Tax
ax details (EUR)			
o. of sales receipt	ts:		12
ser name:	Admin, Adm	in 	
urrency:	EUR		
losed at:	Nov 28, 20	23, 11:	31:25 AM
revious carryover:			
revious carryover:			
revious carryover:			
	Nov 28, 20	23, 11:	24:55 AM
pened at:			
ay-end closing ID: pened at:	T218000001		
ay-end closing ID: pened at:	T218000001		

Details								
								-
Details								Q
ID: T2180000	01014							
								10 - Cons
								10 - 0015
Details Receipts Cash t	transactions Curre	ncy details Drawe	r details Conf	iguration overview Dispatch states				
				2				C 11
Type Description	Code	Count	Quantity	Payment method Credit car	d type Percentage	N		
					d type Percentage	Net amount	Tax amount	Gross a
SalesReceiptAmou								
					0.00	0.00 EUR	0.00 EUR	Gross a
nt	11	1	2.00					
nt SummaryReturn	11	1 0	2.00		0.00	0.00 EUR	0.00 EUR	
nt SummaryReturn SummaryVold	11		2.00	Cash	0.00	0.00 EUR 25.21	0.00 EUR 0.00	
SalesReceiptAmou nt SummaryReturn SummaryVold CashAmount SummaryReverse	11		2.00		0.00 0.00 0.00	0.00 EUR 25.21 0.00	0.00 EUR 0.00 0.00	690.C
nt SummaryReturn SummaryVold CashAmount SummaryReverse SummaryDiscount	11	0	2.00		0.00 0.00 0.00	0.00 EUR 25.21 0.00 0.00 EUR	0.00 EUR 0.00 0.00 0.00 EUR	690.C
nt SummaryReturn SummaryReturn CashAmount SummaryReverse SummaryReverse SalesItem CashEmption SalesItem SalesItem CashEmption SalesI		0	2.00		0.00 0.00 0.00 0.00 0.00 0.00	0.00 EUR 25.21 0.00 0.00 EUR 0.00	0.00 EUR 0.00 0.00 EUR 0.00 EUR 0.00	690.C
nt SummaryReturn SummaryVold CashAmount SummaryVold SummaryVold SummaryDiscount Salesitem SummaryDiscount SummaryDiscount		0	2.00		0.00 0.00 0.00 0.00 0.00	0.00 EUR 25.21 0.00 0.00 EUR 0.00	0.00 EUR 0.00 0.00 0.00 EUR 0.00	690.C
nt SummaryReturn SummaryVold CashAmount SummaryDiscount Salealtem SummaryDiscount Receipt		0	2.00		0.00 0.00 0.00 0.00 0.00 0.00	0.00 EUR 25.21 0.00 0.00 EUR 0.00	0.00 EUR 0.00 0.00 EUR 0.00 EUR 0.00	690.C
nt SummaryReturn SummaryVold CashAmount SummaryDiscount SalesItem SummaryDiscount Receipt CashInAmount		0	2.00		0.00 0.00 0.00 0.00 0.00 0.00	0.00 EUR 2521 0.00 0.00 EUR 0.00 0.00 8.40	0.00 EUR 0.00 0.00 EUR 0.00 0.00 0.00	690.0 990.0
nt SummaryReturn SummaryVoid CashAmount	-	0 0 0 2			0.00 0.00 0.00 0.00 0.00 0.00 0.00	0.00 EUR 2521 0.00 EUR 0.00 0.00 8.40 0.00 EUR	0.00 EUR 0.00 0.00 EUR 0.00 0.00 0.00 0.00	690.0 990.0

#### Feature

- Another improvement has been done in the printout of day-end closing receipts in SAP Customer Checkout
- With version 2.0 FP18, there is now also the *Quantity* printed for returns (1)
- In previous versions, only the count was printed for returns
- The quantity shows the summed amount of the returned items organized by return reason code
- In the Sales Summaries app in SAP Customer Checkout manager, when you select the according day-end closing posted from your POS system, you can now also see a new field displayed in the Drawer details tab: Quantity (2)

## **Benefits**

 Improved usability to display the quantity of returned items

## SAP Customer Checkout SALES – Receipt Details View in Table Service Mode

CEIPT DETAILS						×
GENERAL DATA	ADDITIONAL DATA	SALES ITEMS	TAX ITEMS	FEES AND SERVICE CH	IARGES PAYMENT ITEMS	COUPONS
Invoice add	iress	•		Shipment address		
Receipt tax exemp	otion			POS mode	Table Service	
Customer c	ount 3			Table	5/1	
	Note			Signature		
	2	2				-
						× Close

#### Feature

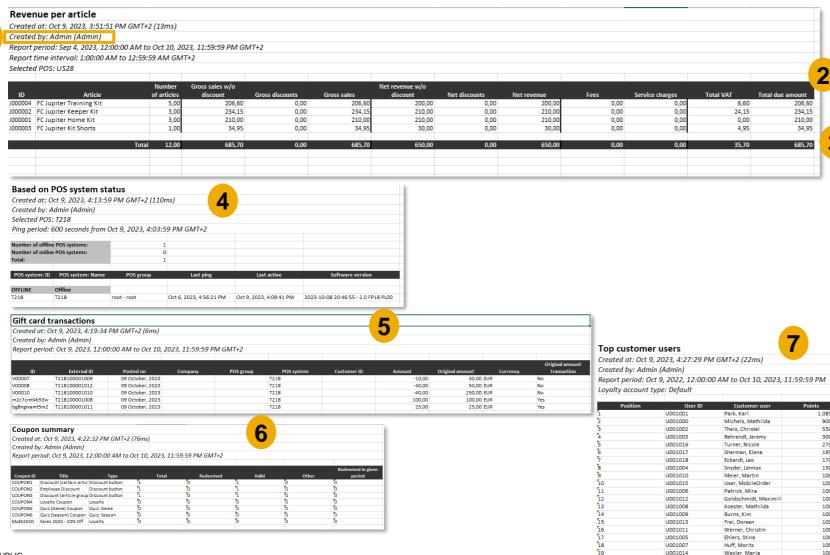
- When using Table Service in SAP Customer Checkout, and you have an open table, you can select this table and see all the receipt details
- In the Additional data tab, you can see e.g. the customer count, the table ID and index (1)

#### Benefits

 Show more receipt details when using Table Service

## SAP Customer Checkout Manager

## Sales Reports – New Created By Field Available and Optimized View



#### Feature

3

1.085,00

900,00

550,00

300.00

270.00

195,00

170,00

150.00

100.00

100.00

100.00

100,00

100.00

100.00

100.00

100,00 100.00

100.00


100,00

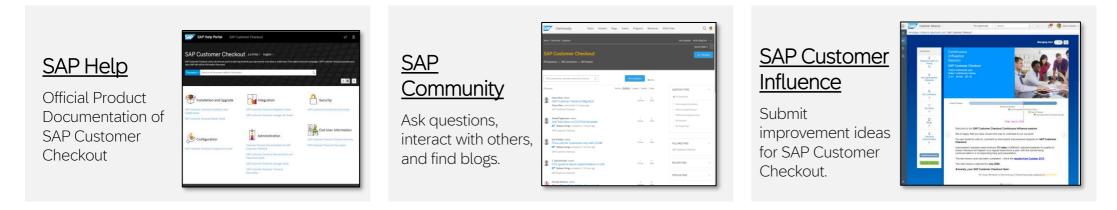
- The reports in SAP Customer Checkout manager have been enhanced
- There is a new field added when you download a report: Created by (1)
- Here you can see the name and user name of the user who generated this report in SAP Customer Checkout manager
- Furthermore, there are some style enhancements available for reports with a clearer and better view (2)
- The total amount is now displayed with background color (3)
- These changes have been enhanced in all report apps: Sales reports, Monitoring reports (4), Gift card reports (5), Coupon reports (6), and Loyalty reports (7)

## **Benefits**

- More transparency to track who generated the reports
- Optimized view for all reports

## Learn More





**X** Follow us on <u>Twitter</u>: @SAPCheckout

# Thank you.

